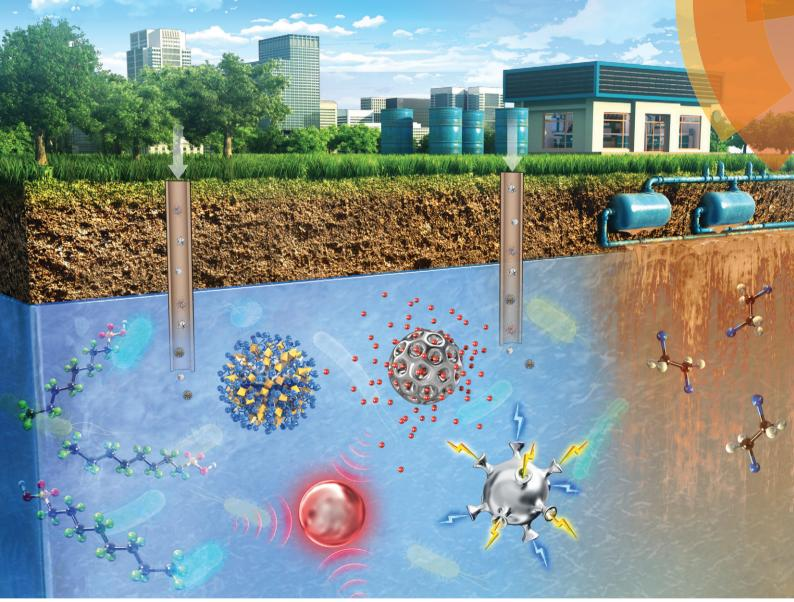
Volume 6 Number 5 May 2019 Pages 1271–1608

Environmental Science Nano

rsc.li/es-nano



ISSN 2051-8153



PERSPECTIVE

Gregory V. Lowry *et al. In situ* remediation of subsurface contamination: opportunities and challenges for nanotechnology and advanced materials

Environmental Science Nano

PERSPECTIVE



Cite this: *Environ. Sci.: Nano*, 2019, 6, 1283

In situ remediation of subsurface contamination: opportunities and challenges for nanotechnology and advanced materials

Tong Zhang, ^(D)^a Gregory V. Lowry, ^{(D)*b} Natalie L. Capiro, ^(D)^c Jianmin Chen, ^d Wei Chen, ^(D)^a Yongsheng Chen, ^(D)^e Dionysios D. Dionysiou, ^f Daniel W. Elliott, ^(D)^g Subhasis Ghoshal, ^(D)^h Thilo Hofmann, ^(D)ⁱ Heileen Hsu-Kim, ^(D)^j Joseph Hughes, ^k Chuanjia Jiang, ^a Guibin Jiang, ^l Chuanyong Jing, ^(D)^l Michael Kavanaugh,^g Qilin Li, ^(D)^m Sijin Liu, ^(D)^l Jie Ma, ⁿ Bingcai Pan, ^(D)^o Tanapon Phenrat, ^p Xiaolei Qu, ^o Xie Quan, ^(D)^q Navid Saleh, ^(D)^r Peter J. Vikesland, ^(D)^s Qiuquan Wang, ^(D)^t Paul Westerhoff, ^u Michael S. Wong, ^(D)^v Tian Xia, ^(D)^w Baoshan Xing, ^(D)^x Bing Yan, ^(D)^y Lunliang Zhang, ^z Dongmei Zhou ^(D)^{aa} and Pedro J. J. Alvarez ^(D)^m

Received 2nd February 2019, Accepted 8th April 2019

DOI: 10.1039/c9en00143c

rsc.li/es-nano

Complex subsurface contamination domains and limited efficacy of existing treatment approaches pose significant challenges to site remediation and underscore the need for technological innovation to develop cost-effective remedies. Here, we discuss opportunities for nanotechnology-enabled *in situ* remediation technologies to address soil and groundwater contamination. The discussion covers candidate nanomaterials, applications of nanomaterials to complement existing remediation approaches and address emerging contaminants, as well as the potential barriers for implementation and strategies and research

^a College of Environmental Science and Engineering, Ministry of Education Key Laboratory of Pollution Processes and Environmental Criteria, Tianjin Key Laboratory of Environmental Remediation and Pollution Control, Nankai University, Tianjin 300350, China

^b Center for Environmental Implications of Nanotechnology, Department of Civil and Environmental Engineering, Carnegie Mellon University, Pittsburgh,

Pennsylvania 15213, USA. E-mail: glowry@cmu.edu

^c Department of Civil Engineering, Environmental Engineering Program, Auburn University, Auburn, Alabama 36830, USA

^d Shanghai Key Laboratory of Atmospheric Particle Pollution and Prevention, Department of Environmental Science & Engineering, Fudan University, Shanghai 200433, China

^e College of Engineering, School of Civil and Environmental Engineering, Georgia Institute of Technology, Atlanta, GA 30332, USA

^fEnvironmental Engineering and Science Program, Department of Chemical and Environmental Engineering (CEE), University of Cincinnati, Cincinnati, OH 45221-0012, USA

^g Geosyntec Consultants, Inc, Oakland, CA and Acton, MA, USA

^h Department of Civil Engineering, Trottier Institute for Sustainability in Engineering and Design, McGill University, Montreal, Quebec, Canada

¹Department for Environmental Geosciences, University of Vienna, Althanstrasse 14, 1090 Vienna, Austria

^j Department of Civil and Environmental Engineering, Duke University, Durham, NC 27708, USA

^k College of Engineering, Drexel University, Philadelphia, PA 19104, USA
^l State Key Laboratory of Environmental Chemistry and Ecotoxicology, Research Center for Eco-Environmental Sciences, Chinese Academy of Sciences, Beijing 100085, China

^m Department of Civil and Environmental Engineering, Rice University, Houston, Texas 77005, USA

ⁿ State Key Laboratory of Heavy Oil Processing, Beijing Key Lab of Oil & Gas Pollution Control, China University of Petroleum-Beijing, Beijing 102249, China ^o State Key Laboratory of Pollution Control and Resource Reuse, School of the Environment, Nanjing University, Jiangsu 210023, China

^p Research Unit for Integrated Natural Resources Remediation and Reclamation (IN3R), Department of Civil Engineering, Faculty of Engineering, Naresuan University, Phitsanulok, 65000, Thailand

^{*q*} Ministry of Education Key Laboratory of Industrial Ecology and Environmental Engineering, School of Environmental Science and Technology, Dalian University of Technology, Dalian 116024, China

^r Department of Civil, Architectural and Environmental Engineering, University of Texas at Austin, Austin, Texas 78712, USA

^s Department of Civil and Environmental Engineering, Virginia Tech, Blacksburg, VA 24061, USA

^t Department of Chemistry &, the Ministry of Education Key Laboratory of Spectrochemical Analysis and Instrumentation, College of Chemistry and Chemical Engineering, Xiamen University, Xiamen 361005, China

^u Nanosystems Engineering Research Center for Nanotechnology-Enabled Water Treatment, School of Sustainable Engineering and the Built Environment, Arizona State University, Tempe, AZ 85287-5306, USA

^v Department of Chemical and Biomolecular Engineering, Nanosystems Engineering Research Center for Nanotechnology-Enabled Water Treatment, Rice University, Houston, TX 77005, USA

^w Division of NanoMedicine, Department of Medicine, California NanoSystems Institute (CNSI), University of California Los Angeles (UCLA), Los Angeles, CA 90095, USA

^x Stockbridge School of Agriculture, University of Massachusetts, Amherst, MA 01003, USA

^y Key Laboratory for Water Quality and Conservation of the Pearl River Delta, Ministry of Education, Institute of Environmental Research at Greater Bay, Guangzhou University, Guangzhou 510006, China

^z Poten Environment Group Co., Ltd., Beijing 100082, China

^{aa} Key Laboratory of Soil Environment and Pollution Remediation, Institute of Soil Science, Chinese Academy of Sciences, Nanjing 210008, China



View Article Online

needs to overcome these barriers. Promising nanomaterials in subsurface remediation include multifunctional nanocomposites for synergistic contaminant sequestration and degradation, selective adsorbents and catalysts, nano-tracers for subsurface contaminant delineation, and slow-release reagents enabled by stimuli-responsive nanomaterials. Limitations on mixing and transport of nanomaterials in the subsurface are severe constraints for *in situ* applications of these materials. Mixing enhancements are needed to overcome transport limitations in laminar flow environments. Reactive nanomaterials may be generated *in situ* to remediate contamination in low hydraulic conductivity zones. Overall, nano-enabled remediation technologies may improve remediation performance for a broad range of legacy and emerging contaminants. These technologies should continue to be developed and tested to discern theoretical hypotheses from feasible opportunities, and to establish realistic performance expectations for *in situ* remediation techniques using engineered nanomaterials alone or in combination with other technologies.

Environmental significance

Subsurface contamination by both legacy pollutants and emerging contaminants continue to threaten groundwater resources. These groundwater pollutants are also a human health concern. There is need for advanced technical solutions to this vexing environmental problem. Nanotechnology can provide novel technical solutions, or can improve the efficacy of existing remediation strategies, to improve remediation efforts for subsurface contaminated sites.

Introduction

Groundwater and soil contamination by hazardous substances represent a significant technical and economic remediation challenge. The estimated liability of contamination in the United States (U.S.) is conservatively estimated to be between \$110 and \$127 billion, and at least 126000 contaminated sites are deemed "intractable" with respect to being able to meet cleanup standards.¹ Similarly, the costs associated with cleanup of soil and groundwater in China are at least hundreds of billions of dollars.²⁻⁴ Several factors make subsurface remediation difficult, including the inability to characterize and effectively target source zones, the inability to monitor remediation performance, and the low efficiency of remediation agents that exhibit low or non-selective reactivity toward contaminants. In addition, poor mixing in the subsurface can limit contact between contaminants and remediation agents. Therefore, developing novel remediation technologies, as well as methods to enhance the performance of existing remediation approaches, are important parts of a multifaceted effort toward effective remediation of contaminated sites, protection of the public from harm, and for the conservation and restoration of natural resources and ecosystem services.

Over the last two decades, there have been significant research and engineering advancements in remediation of common soil and groundwater contaminants, such as petroleum hydrocarbons, chlorinated solvents, and heavy metals.5-8 Treatment technologies to remediate contaminated soil and groundwater work on one of the three following principles (or their combination): extraction (e.g., pump and surfactant flushing, air treat, sparging/soil vapor extraction),⁹⁻¹⁴ transformation/degradation (e.g., chemical oxidation/reduction, biodegradation),15-21 and sequestration and immobilization (e.g., sorption).²²⁻²⁷ These are either performed in situ^{5,27-30} or ex situ.³¹⁻³⁴ Nevertheless, subsurface contamination is highly complex and difficult to characterize and cleanup (Fig. 1), which makes remediation and achievement of restoration goals very challenging. In particular, many toxic organic compounds and emerging pollutants are hydrophobic and difficult to withdraw from the subsurface, thus making methods relying on water flushing, extraction and treatment, such as 'pump and treat', mostly ineffective at achieving restoration. While 'pump and treat' approaches are effective for plume hydraulic control and containment, most efforts now focus on in situ treatment for source remediation and for reaching target levels of contaminants in groundwater.¹ Different domains associated with subsurface contamination (i.e., types and phases of contaminants and medium properties) pose specific challenges that currently limit our ability to meet groundwater cleanup goals (e.g. drinking water standards) for in situ remediation in an economical manner and within a reasonable time frame.

Many sites have been impacted by multiple spills and contain many types of contaminants that must be treated simultaneously even though they may require different treatment conditions or materials (reagent) functions for effective remediation. For example, sites impacted by fuel spills containing monoaromatic hydrocarbons (requiring oxidation) and heavy metals (requiring reduction, adsorption or precipitation) can be difficult to remediate using a single approach for both classes of contaminants. Thus, remediation efforts have to offer broad applicability and/or multi-functionality to be effective. In addition, there are some contaminants of emerging concern (e.g., per- and poly-fluoroalkyl substances-PFASs) that are not readily degradable with existing technologies.^{35–37} The subsurface environment is also dynamic, both geochemically (e.g., a range of pH ionic strength, and redox gradients) and biologically (e.g., a heterogeneous distribution of organisms or electron acceptors spatially and temporally available).³⁸⁻⁴⁰ Such changing conditions can affect the performance of remediation technologies while also posing technical difficulties in locating the contaminant source zone for treatment and effective implementation of monitoring

Perspective

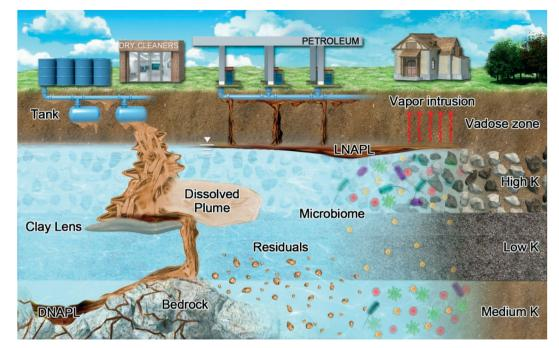


Fig. 1 Possible remediation and treatment domains in a contaminated subsurface environment. Organic contaminants are present as either dense or light non-aqueous phases (DNAPL and LNAPL), or as a dissolved contaminant plume. Contaminant mobility and the ability to emplace reagents depends highly on the hydraulic conductivity (K) of the aquifer medium. Low K regions, especially those in clay lenses are difficult to remediate due to the inability to deliver remediation agents to those regions. ENMs have potential to provide new remediation technologies, or to improve existing remediation technologies, for each domain.

systems. Monitoring costs can often be the most expensive part of remediation, due to long remediation time frames associated with monitored natural attenuation (MNA), pump and treat, and enhanced bioremediation techniques, which have a low cost of initial implementation.¹ Moreover, hydrogeological heterogeneity makes it difficult to deliver remediation agents to the desired locations. For example, in situ deliverv of remediation agents, including engineered nanomaterials (ENMs), will generally follow flow paths of higher hydraulic conductivity; thus, their delivery to target contaminants in low conductivity regions that are surrounded by high conductivity zones is challenging. Many remediation technologies rely on the injection of reagents or redox manipulating materials (for in situ chemical oxidation or reduction or biostimulation).⁴¹⁻⁴⁵ Limited transverse dispersion in a porous medium limits reagent mixing with contaminants, and vastly lowers efficiency and efficacy of in situ technologies. For example, the presence of (residual) dense non-aqueous phase liquid (DNAPL) or contamination source zones in low permeability inclusions (e.g., in clay lenses) results in slow release of contaminants into the aqueous phase.46-49 Limited mass transfer then results in decreased bioavailability and impeded contaminant degradation, thus making the time to reach cleanup goals unreasonably long. These challenges indicate a demand for remediation alternatives that can provide exceptional reactivity while overcoming mass transfer limitations.

Nanotechnology has the potential to overcome some of these limitations and to improve both contaminant monitor-

ing and treatment (Fig. 2). The greatest opportunities for novel ENMs to improve subsurface remediation will come with the ability to design materials that can degrade highly recalcitrant compounds (where biodegradation alone is ineffective), that are highly selective for the target contaminants, are able to efficiently utilize the available treatment capacity of the material, that can provide multifunctionality to address mixed contamination issues, or those that can remain effective under dynamic biogeochemical conditions. Nanoenabled applications may also improve the performance of existing remediation technologies (e.g., lowering the energy requirements for thermal treatment), provide better source zone characterization, faster source remediation by better management of residual contamination, and improve monitoring of remediation progress. However, it is important to note that nanotechnology-enhanced remediation alternatives will be subject to some of the same technical limitations as many conventional treatment technologies, including poor subsurface transport and heterogeneity of pollutants in the subsurface. Therefore, novel methods are needed to efficiently deliver engineered nanomaterials to contaminated zones and to leverage subsurface heterogeneity for effective remediation e.g., delivering nanotechnology-enabled remediation agents to the source areas through the high conductivity layers in the subsurface.⁵⁰

The objectives of this tutorial review are to present key opportunities where engineered nanomaterials (ENMs) are likely to enhance *in situ* subsurface remediation, and to identify high priority research needs to realize more rapidly and fully the benefits of nanotechnology for site remediation and monitoring. Realizing these benefits will require better tools to design and synthesize ENMs and novel approaches to deliver them effectively to the subsurface environment. Here, we present recent advances in nanomaterial design and delivery methods that are most likely to enhance the performance of *in situ* remediation.

Opportunities for advanced materials to enhance site remediation

Advances in material science and nanotechnology are now affording novel materials for enhancing in situ remediation of the most ubiquitous and persistent contaminants and for improving the ability to delineate source areas and monitor remediation progress (Fig. 3). The ability to design and synthesize multifunctional nanomaterials, which can simultaneously target multiple contaminants and exhibit higher selectivity toward contaminants relative to other matrix components (e.g., H₂O and aquifer material), provides opportunities to significantly enhance the reactivity of materials designed for *in situ* remediation.⁵¹ The application of ENMs with tunable surface functionalities can help delineate the geophysical and hydrological conditions of the subsurface environment and report information about source zones.52-54 Composite nanomaterials that adapt to the surrounding environment and undergo structural changes in response to geochemical stimulants such as pH, temperature or redox changes55 may further facilitate site investigation and improve the efficiency of sequestration/degradation of targeted contaminants. The design and synthesis of these advanced ENMs may be facilitated by supporting technologies such as computational design,56 combinatorial libraries57 and 3-D printing,⁵⁸ and through synthesis of polymers with specific pendant functional groups that can elicit required surface properties. The judicious assembly of building blocks comprised of small molecules and polymers through these approaches holds promise for new multifunctional and safe nanomaterials that are ideal for subsurface remediation with enhanced performance surpassing those enabled by current trial-and-error synthesis strategies. Given that the use of ENMs for *in situ* remediation involves direct releases to the environment, the choice of inexpensive, earth-abundant, and non-toxic elements or building blocks for ENM synthesis is essential. Such an approach would address regulatory considerations such as the precautionary principle as described in the EU Water Framework Direction (EU Water framework directive 2000/60/EC) with respect to groundwater discharges of ENMs.⁵⁹

Nanomaterials with multi-functionality

At remediation sites, the most ubiquitous and persistent chemicals of concern include heavy metals (e.g., Cd, Hg, Pb), oxyanions containing As, Cr, Sb, and Se, chlorinated solvents, and other organic contaminants (e.g., PFAS, polycyclic aromatic hydrocarbons (PAHs) including the more mobile nitrogen, sulfur, oxygen substituted heterocyclic compounds (NSO-PAH) and alkylated PAHs).⁶⁰ Multiple combinations of these contaminants are often present and cannot be remediated simultaneously with a single existing technology due to their dissimilar requirements for reagents, reaction conditions, and time. Organic contaminants are often sequestered through adsorption and/or degraded via redox reactions, while immobilization of heavy metals and metalloids occurs through adsorption and precipitation. Reduction, and sometimes oxidation, is desirable for reducing the bioavailability and toxicity of oxyanions. Current remediation methods are limited by their contaminant-specific efficacy and require sequential treatments with longer duration and higher energy input to attempt meeting clean up goals. ENMs can be designed to combine functions in a synergistic manner to concurrently target mixed contaminants and/or enable multiple remediation pathways (Fig. 3a).⁶¹ Hence, removal of

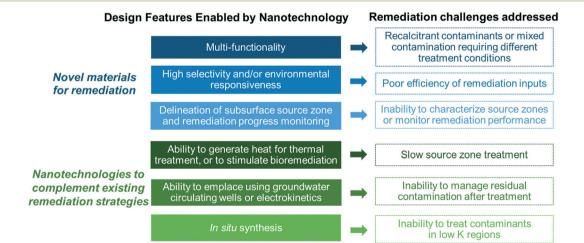


Fig. 2 Opportunities for nanotechnology-enabled solution to address remediation challenges. Novel materials could be designed to provide new strategies for remediation or to address emerging contaminants without feasible remediation alternatives, or to complement existing remediation technologies.

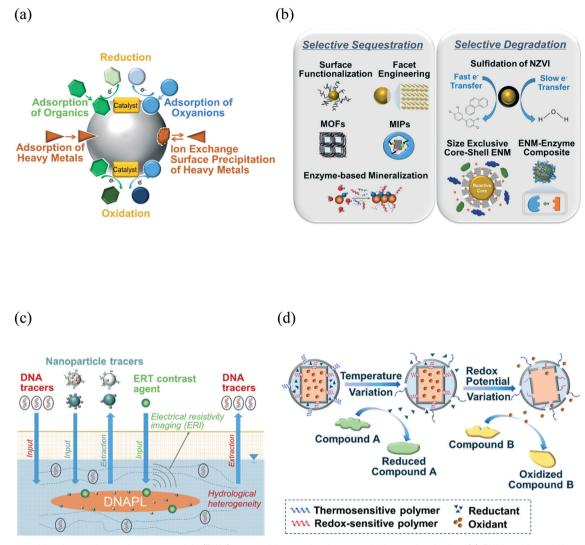


Fig. 3 Opportunities for engineered nanomaterials (ENM) to provide new *in situ* remediation technologies: (a) ENMs with multifunctionality can address mixtures of contaminants; (b) ENMs with high selectivity for contaminants can improve performance and their reactive lifetime; (c) nanotracers to better delineate the distribution of contaminants in the subsurface; and (d) stimuli-responsive ENM that release reactants only when and where they are required.

a broad spectrum of contaminants in a single treatment phase could be realized.

ENM-enabled synergy between adsorption (or sequestration) and degradation offers the potential to concentrate and expose contaminants to elevated concentrations of reactive agents and enhance removal and/or transformation rates. For example, electron transfer to or from the target compound and free radical formation can both benefit from bringing the contaminants to the surface of ENMs. Thus, ENMs with sorptive as well as reactive functionalities are highly effective in surface-driven degradation of contaminants. In water and wastewater treatment, Fenton's reagent and other (photo- and electro-chemical) advanced oxidation processes (AOPs) take advantage of surface oxidation, where hydroxyl radicals are produced *in situ* on catalyst surfaces. For example, degradation of recalcitrant compounds, such as PFASs (with strong C–F bonds) can benefit from surface-mediated reactions using multiwalled carbon nanotube supported TiO_2 (ref. 62) or single-atom Pt/SiC catalysis (whose synthesis method may be extended to other singleatom metal catalysts) for efficient C–F bond activation and defluorination.⁶³ These example catalysts used light activation, making them impractical for *in situ* applications, but they could be used in above-ground pump and treat schemes. It will be shown later how other stimuli that can be delivered into the subsurface may also be able to activate ENMs to enable *in situ* dehalogenation reactions.

Materials that can readily sequester contaminants, but have little ability to degrade them to non-toxic products could expand the number of reactive materials that may be useful for *in situ* remediation because sequestration obviates the need for rapid reaction. For example, surfactants adsorb organic compounds through hydrophobic interactions while adsorbing heavy metals through electrostatic attraction and chemical complexation. A core-shell micellar nanocoagulant of 3-(trimethoxysilyl)propyl-n-octadecyldimethylammonium chloride effectively removed a diverse variety of organic and inorganic contaminants, such as perfluorocaprylic acid, fluoride, nitrate and total phosphorus, from water all at once.⁶⁴ Another nanocomposite, to improve the stability of the surfactant micelle arrays, was confined within the mesopores of an iron-based nanomaterial with a porous silica layer. This composite material successfully sequestered both acenaphthene and Cd(II) from the same aqueous solution. Remediation performance was robust over a wide pH range (4-9) and in the presence of natural organic matter as well as competitive divalent cations (*i.e.*, Ca²⁺, Mg²⁺).⁶⁵

Nanoscale zero-valent iron (NZVI) is the ENM that has received the most attention for in situ remediation. It is recognized for its strong reducing capacity ($E^{\circ} = -447$ mV vs. SHE at STP),⁶⁶ but it may also induce Fenton's type oxidation of organics and metalloid oxyanions via Fe²⁺ released from the particle. For example, the combined addition of persulfate and NZVI leads to synergistic Cr(vi) reduction and phenol oxidation. Cr(vi) is reduced by NZVI to generate Cr(iii) and dissolved $Fe(\pi)$ ions, which activate persulfate to further oxidize phenol.⁶⁷ Moreover, when well dispersed, NZVI itself can induce multiple processes of adsorption, ionic exchange, oxidation, reduction, co-precipitation, and complexation. In batch experiments contaminated soil samples, a zeolitesupported NZVI simultaneously transformed $Cd(\pi)$, $Pb(\pi)$, and As(III) to their less toxic forms (*i.e.*, $Cd(OH)_2$, Pb^0 , and FeAsO₄).⁶⁸ Careful modulation of water chemistry, particularly pH, could facilitate the transition from competition to synergy among different reaction pathways.

Nanomaterials with high selectivity for contaminants

Another advantage of nanomaterials for subsurface remediation is their potential to be designed with high selectivity toward specific contaminants. Such designs could enable precision sequestration and/or selective degradation through a "catch and zap" strategy. Selectivity is highly desirable for several reasons. First, the reactivity or sorptive capacity of an injected nanomaterial is finite. A non-selective nanomaterial would be exhausted quickly by reacting with naturally occurring organics and background metals ions that are often present in much higher concentrations than the target contaminants. Reactive nanomaterials could also get rapidly exhausted if they react with water, as is the case for NZVI.⁶⁶ Second, limiting off-target reactivity can lower the amount of remediation agents required. Current in situ remediation technologies lack selectivity, which wastes treatment capacity. For example, advanced oxidation or in situ chemical oxidation (ISCO) reagents are largely consumed by non-target materials like soil organic matter.⁶⁹ Finally, selective removal of contaminants can avoid unintended consequences, such as the loss of soil function or the generation of toxic byproducts. Appropriately designed ENMs can selectively adsorb or degrade target pollutants without being consumed by water, or being interfered with by native soil constituents.

The selectivity of ENMs can be controlled by manipulating their physical structure (*e.g.*, pore structure, crystal facets) and surface chemistry (*e.g.*, surface acidity/basicity, charge, hydrophobicity/hydrophilicity), and by functionalizing their surfaces with ligands possessing molecular recognition abilities, such as aptamers, enzymes, peptides, carbohydrates, molecular imprinted polymers, or conductive materials (Fig. 3b).

Surface functionalization of magnetite particles with amine groups improves the selectivity of this ENM for $Hg(\pi)$ when presented with an array of other divalent metals, including Co(π), Cu(π), Fe(π), Ni(π), Zn(π), and Mg(π).⁷⁰ Clay, functionalized with polysulfide, exhibits much higher affinity toward $Cu(\pi)$ and $Zn(\pi)$ compared to other transition metals, such as Co(II) and Ni(II) through metal-sulfur binding.⁷¹ Selectivity for heavy metal adsorption onto hematite nanocrystals can be modulated by facet engineering. When increasing the Mn dopant level, nano-hematite is transformed from isotropic polyhedral to {116}-faceted and {001}-faceted crystal structures, and such transformation can enable preferential adsorption of $Cd(\pi)$ and $Pb(\pi)$ on this nanomaterial.⁷² Facetselective adsorption of different organic compounds, such as phenol and hydroquinone, can take place on Pt nanomaterial surfaces. Such selectivity may be determined by the electrostatic potential and geometric structure of the organic molecules.⁷³ A peptide induced mineralization process is also reported to selectively separate rare earth elements from various metal ions under environmental pH conditions. With the help of molecular simulations, this approach can be extended to selectively sequester other transition metals by designing proper macromolecules and chemical reactions.74

For oxyanions, metal-organic frameworks (MOFs) offer an effective strategy for precise capture of target compounds from a complex matrix. In particular, careful modulation of the porous structure and the local binding environment of metal atoms greatly enhances the hydrolytic stability of MOFs under environmentally relevant conditions, an essential trait for groundwater remediation. For instance, a cationic europium(m)-based MOF is highly selective to chromate in the presence of a large excess of other anions in lake water and seawater (e.g., Cl⁻, NO₃⁻, and HCO₃⁻).⁷⁵ A bismuth-based MOF demonstrated extremely high adsorption capacity for selenite, Se(IV), over its less toxic form Se(VI), in a wide pH range of 4-11 and in the presence of abundant environmentally relevant anions.⁷⁶ While these MOFs are highly selective, MOFs used for groundwater remediation will ultimately need to use earth abundant metals to be environmentally friendly and cost-competitive. Molecularly imprinted polymers (MIPs) also offers potential for improving the selectivity of ENMs. For example, a water-compatible MIP grafted onto porous graphene oxide materials selectively adsorbed bisphenol A (BPA) from river water containing other analogue molecules, such as tetrabromobisphenol A and 4-tert-butylphenol.⁷⁷

Compared to selective sequestration (*i.e.*, adsorption or precipitation), fewer approaches are available for designing nanomaterials to selectively degrade/transform contaminants.

A good example is partial sulfidation of NZVI that enables its preferential reactivity toward trichloroethene (TCE) over water.^{51,78} This has the potential to create NZVI with higher reactivity toward the target contaminant and a much longer reactive lifetime of the Fe⁰ core.^{51,78} Selective oxidation of organic contaminants is also possible. Phenol is selectively degraded over other organic contaminants, such as benzoic acid and ibuprofen, by nitrogen-doped nanospheres of carbonized polypyrrole through peroxymonosulfate activation.⁷⁹ This selectivity is a result of the differences in the ionization potentials of these different compounds. Only the organic molecules with an ionization potential below the metastable state of the nanocatalyst after electron transfer to the peroxymonosulfate molecules are readily degraded.⁷⁹ Alternatively, enzymes that are responsible for biodegradation of organic contaminants can be immobilized onto nanoparticles to synthesize composite materials. These nanocomposites exhibit substrate (i.e., organic contaminant) specificity as well as higher activity and stability in complex matrices compared to free enzymes.80-82

Given that non-aqueous phase liquid (NAPL) source zones are responsible for slow, but continuous release of contaminants into aquifers, introducing functional ENMs that can partition into the NAPL or to the NAPL-water interface can potentially achieve targeted degradation of the source zones, controlled displacement of the NAPL to enable its recovery, or decrease the rates of contaminant dissolution into groundwater. A number of ENMs (e.g., polymeric, silica, metal ENMs functionalized with specific polymers) are being considered to improve enhanced oil recovery (EOR) by the oil and gas industry.83 These ENMs partition onto oil-water interfaces to lower the interfacial tension, surface pressures at oil-water interfaces, or wettability of the formation rocks, to enable oil displacement. Furthermore, accumulation of naturally occurring nano- to micron-sized colloids of asphaltenes and resins at crude oil- and coal tar-water interfaces have been shown to dramatically reduce dissolution rates of PAHs from those NAPLs through alteration of the interfacial rheology.83,84 Thus ENMs designed to partition at the NAPL-water interface could be used to stabilize plume generation from NAPL source zones. ENMs that are reactive to target NAPL constituents (e.g., PAHs, chlorinated hydrocarbons) and are engineered to preferentially attach at NAPL-water interfaces will allow for efficient degradation of source zone contaminants. For example, NZVI, surface functionalized to partition onto a butanol-TCE NAPL-water interface showed significantly higher degradation rates of TCE compared to parallel systems where the NZVI was only suspended in the aqueous phase.85 Enhanced source zone remediation generally decreases the duration of the expansion and steady-state stages of dissolved plumes,86 and facilitates eventual plume shrinkage as a result of natural attenuation. However, these nanomaterial-enhanced approaches have only been evaluated at the bench-scale and will need to be verified through field experiments to assess their feasibility and cost effectiveness.

Nano-"tracers"

Physical, chemical, and hydrogeological heterogeneity in the subsurface affects contaminant distribution and the ability to deliver ENMs to the location of the contaminants (Fig. 1). The ability to map physical (e.g., preferential flow paths) and chemical (e.g., areas with high or low organic matter or reactive mineral species) heterogeneity in the subsurface would vastly improve the efficacy of remediation. Chemical tracers, such as KBr, are used to determine total porosity as they rapidly diffuse from fractures into the surrounding matrix, while colloidal tracers travel faster through the aquifer due to decreased diffusion into low permeability regions and pore size-exclusion. The combined application of nanomaterials and chemical tracers offers an efficient way to assess the heterogeneity and the degree of preferential flow in subsurface environments according to the differential transport behavior of the two tracers.^{87,88} Ideally, such nano-tracers are uncharged and coated with hydrophilic ligands so that they travel through aquifers without aggregating or sticking to mineral surfaces.89

Hydrological tracers, such as silica, bromide, and fluorescent molecules are often ubiquitous in natural settings90,91 and are subject to dilution effects.^{92,93} The detection sensitivity of these tracers are relatively low due to environmental background interferences. Single or double stranded DNA grafted onto or incorporated into nanomaterials is a recently proposed tool to overcome this limitation when evaluating hydrological conditions (Fig. 3c).⁹⁴ Attachment of DNA onto ENM surfaces protects DNA from degradation by chemicals, enzymes, and microorganisms in the environment during hydrological surveys.⁹⁴ The high specificity and low detection limits for DNA analysis enables precise tracking of nanotracers with minimal background noise. Furthermore, the infinite diversity of DNA sequences allows simultaneous application of multiple distinguishable tracers with tunable migration behavior, which can be used to map spatial heterogeneities of hydraulic or chemical properties. The efficacy of DNA-silica nanocomposites in imaging subsurface reservoirs was recently validated in the field. This study demonstrated that a "multisource-multi-receiver" nanocomposite tracer can effectively characterize heterogeneous hydraulic conductivity fields.95

NAPLs are a particularly persistent class of groundwater contaminant that can serve as a long-term (decades to centuries) source of contaminants to the groundwater. Light NAPLs (LNAPLs), such as benzene, toluene, ethylbenzene, and the xylenes (BTEX), and other hydrocarbons associated with fuels, tend to accumulate on the upper surface of groundwater, and are relatively easy to locate and treat (Fig. 1). In contrast, dense NAPLs (DNAPLs), such as chlorinated solvents, coal tar, and creosote are heavier than water and tend to migrate to and accumulate in deeper subsurface zones. Delineating the location and extent of DNAPL zones is extremely challenging, especially for complex and heterogeneous subsurface environments. This is true because DNAPL

migration is largely governed by the heterogeneity in permeability and pore geometry of the geologic formation; clay lenses may create preferential flow paths that can intercept and divert DNAPL flow (Fig. 1). Current techniques for characterizing DNAPL are costly (e.g., drilling, sampling and laboratory analyses), time-consuming, and do not have sufficient spatial resolution. Finding residual DNAPL after source zone remediation is even more challenging due to lower contaminant mass residue and greater non-uniformity of the distributed DNAPL. Furthermore, inadequate delineation of DNAPL source zones or residuals (i.e., pools and ganglia) prior to remediation can be the most dominant cause for failure of any remediation approach. Nanotechnology may provide a niche for DNAPL source zone delineation, in particular for subsurface environments containing fractured rocks, for which the applicability of conventional approaches, such as drilling, is limited.

Two nano-enabled approaches may prove to be successful for source zone delineation and DNAPL-residual characterization. The first approach involves the use of ENMs that are specifically designed with hydrocarbon detection abilities in oil-field rocks.53,54 Nanoparticles (consisting of oxidized carbon black as the core and polyvinyl alcohol as the shell) have been coated with a pre-selected hydrophobic compound and injected into the subsurface and then recovered and analyzed to assess the presence of hydrophobic compounds (e.g., oil). The amount of the hydrophobic compound lost from the nanoparticles correlates with the amount of oil present in the subsurface.⁵⁴ A similar concept could likely work for DNAPL detection. The tracer nanoparticles can carry a sensing molecule or be tagged with a fluorescent hydrophobic coating that is quenched upon encountering DNAPL (Fig. 3c). This approach can be particularly useful for the characterization of DNAPL location and mass in fractured rocks, where most conventional techniques fail. Such a nano-enabled approach can provide a much higher spatial resolution for the contaminants, and is less likely to cause accidental migration of DNAPL (e.g., drilling may penetrate clay lenses that prevent DNAPL from migrating down into deeper aquifer). Moreover, this approach may provide further benefits, such as site origin fingerprinting; in that different types of signaling components can be incorporated into the nanoparticles and each component may detect the presence or absence of a certain class of chemical to characterize the source composition.

The second nano-enabled approach that can potentially improve elucidation of DNAPL source zones is electrical resistivity tomography (ERT, Fig. 3c). ERT provides the capacity to map the resistivity structure of subsurface environments. Subsurface electrical resistivity is dependent on the type and arrangement of the various solid constituents, the composition of the pore fluid, and the local temperature. In general, DNAPLs are more resistive than water⁹⁶ and thus it is theoretically possible to utilize ERT to delineate and map DNAPL source zones. However, unless these zones have sufficient interfacial area, the electrical contrast can be too low to enable differentiation. NAPL-targeting nanoparticles, that exhibit substantially different resistivity levels compared to water and other subsurface constituents, can potentially improve detection.

Stimuli-responsive nanomaterials

The ability to design and engineer stimuli-responsive materials can also lead to multifunctional and selective ENMs for site remediation. These "active and adaptive" nanomaterials can be designed to respond to environmental stimuli (e.g., changes in pH, redox potential, or temperature) or to external stimuli (e.g., microwave or radio frequency radiation) and provide targeted reactivity on-demand. For example, thermosensitive polymers, such poly(N-isoas propylacrylamide), can be utilized to embed reactive metallic nanoparticles to form composite materials that swell and expose reactive centers at low temperature, while shrinking and shielding the reactive centers at high temperature, so that overall reactivity is modulated by temperature changes.97 These polymers that undergo conformational changes when heated have also been used to coat hollow and porous silica nano-cages containing a reactive material.98 This nanocomposite material could be triggered to release encapsulated reagents by using low-frequency radio waves to raise the temperature. Furthermore, pH- and redox-sensitive polymers similar to those applied in drug delivery (where localized pH near cancer cells is lower than near healthy cells^{99,100}) could also be used to provide groundwater remediation agents that respond to localized conditions that occur in proximity to pollutants (e.g., reduced dissolved oxygen, pH, redox potential). In addition, multi-stimuli responsive ENMs with multilayer structures may be designed to enable treatment of various contaminants that degrade under different reactive processes. For example, a thermally triggered release of reducing reagent from an outer layer can be followed by a redox-triggered release of an oxidant from an inner layer. Once the contaminants susceptible to reduction have been degraded, the redox potential of the system can be raised to release the oxidant and attain oxidative degradation (Fig. 3d).

External stimuli could also be used to "activate" ENMs. For example, radio frequency waves can super-heat certain carbonaceous nanoparticles or metals (*e.g.*, iron carbide or magnetite).¹⁰¹⁻¹⁰³ Such heating can initiate smoldering of heavy hydrocarbons.^{101,104} Iron nanoparticles have recently been functionalized to selectively bind and detect hydrocarbons in the subsurface,¹⁰⁵ and could be a first step prior to external ENM activation and initiation of hydrocarbon removal.

Using nanotechnology to complement existing remediation technologies

In some cases, small quantities of ENMs have tremendous potential to enhance the performance of several proven remediation strategies, especially when the existing technology falls short of achieving cost-effective and efficient cleanup. A summary of the opportunities and feasibility of using ENMs to complement existing remediation approaches is included in Fig. 4 and in the following sections. While not comprehensive, it highlights areas where ENMs can improve current remediation approaches and reduce both time and cost.

Nano-enhanced biodegradation

Combining nanomaterials with bioremediation, either sequentially or simultaneously, can accelerate groundwater remediation. Physiochemical technologies, such as in situ chemical oxidation, thermal treatment, and surfactant flushing have worked well in combination with bioremediation as a 'polishing step'.¹⁰⁶⁻¹⁰⁸ Numerous studies have shown that such physicochemical processes can transform recalcitrant and/or poorly bioavailable contaminants into more soluble and more biodegradable byproducts, thus enhancing microbial participation in the natural attenuation process.^{107,109,110} Similarly, some ENMs could be utilized to treat concentrated contaminants at source zones (e.g., by enhancing ISCO or contaminant reduction), followed by biodegradation of the residuals (Fig. 5a). The initial high contaminant concentration increases the efficiency of using ENMs, because the desired reactions are favored at high concentrations. This process can also transform contaminants into less toxic forms that are readily biodegradable.^{111,112} Integration of nano- and bioremediation tools may broaden the choice of degradable contaminants, because some microorganisms can render alternative degradation pathways and produce more benign end products than abiotic treatments alone (e.g., nitrate reduction to N₂ rather than NH₄⁺ achieved *via* an abiotic process, or complete triazine or RDX mineralization rather than abiotic reduction to nitroso intermediates).¹¹³ This is a desirable trait for remediating sites containing mixed contaminants. For example, fast initial removal of 1,1,2-trichloroethane by NZVI can relieve organochlorine respiring bacteria from the toxicity of this compound and stimulate bacterial degradation of 1,2-dichloroethane, which NZVI is typically unable to degrade.¹¹⁴

ENMs can also promote indirect degradation of contaminants by "boosting" microbial activity (Fig. 5a). Nutrients and genetic materials may be delivered using ENMs to stimulate native microorganisms that are capable of contaminant degradation. For example, oxygen-releasing ENMs, such as nanoparticulate calcium peroxide, can overcome groundwater dissolved oxygen limitations for biodegradation of contaminants driven by heterotrophs while generating ROS through Fenton's reaction for ISCO.115,116 Iron-containing nanoparticles can stimulate microbial production of biosurfactants that increase the solubility of organic contaminants.^{117,118} Microorganisms with the ability to transfer electrons extracellularly to iron oxides play an essential role in bioremediation of soils polluted with petroleum hydrocarbons.¹¹⁹ Both carbon-based and metal-based ENMs can be designed to serve as electron acceptors or electron shuttles and can improve interspecies and microorganismcontaminant electron transfer¹²⁰⁻¹²² to promote biodegradation. For subsurface remediation, we should look beyond ENMs solely as an electron delivery device and instead as a tool to manipulate in situ microbial communities (Fig. 5a) and favor contaminant degradation; such as reducing

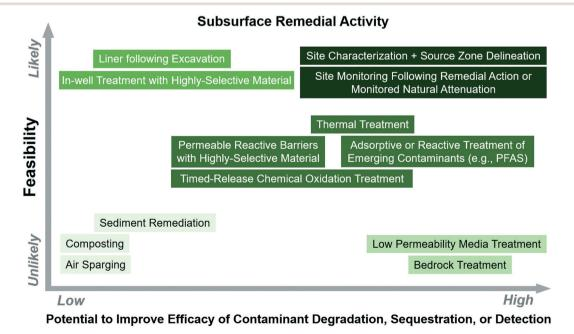


Fig. 4 Schematic showing the feasibility of using ENMs to improve selected remediation technologies *vs.* their potential to improve the efficacy of those approaches. The upper right quadrant (high feasibility and high impact) represent the most promising opportunities for ENMs. Box color roughly reflects the potential level of impact on each subsurface remediation approach, from low (lightest color) to high (darkest color).

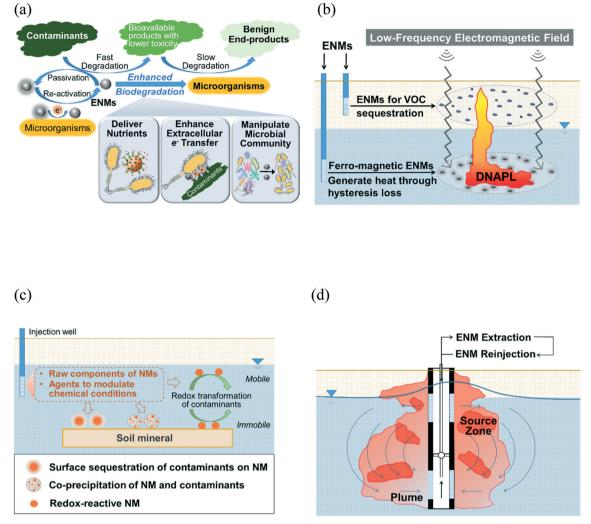


Fig. 5 Opportunities for nanotechnology to complement or to improve existing remediation technologies: (a) ENMs can be used to enhance the rates and performance of biodegradation approaches; (b) ENMs can enhance the performance of *in situ* thermal treatment and lower energy requirements; (c) *in situ* generation of nanomaterials (NMs) may be used to provide NMs in low conductivity regions to sequester or degrade contaminants; (d) groundwater circulating wells might be used to emplace ENMs over larger treatment areas compared to existing injection approaches.

microbial diversity without decreasing overall biodegradation capacity.^{123,124} For example, slow-releasing nanocapsules containing chemical stimuli for pollutant-degrading bacteria can be used to induce chemotaxis to selectively attract microorganisms to the source zones for efficient degradation of pollutants of interest. ENMs may also facilitate delivering signaling molecules (*e.g.*, autoinducers) to "tailor" the microbial population by taking advantage of quorum sensing.¹²⁵

NZVI serves as a good example of how ENMs synergistically work with bioremediation.^{40,126} During reductive treatment with NZVI, water-derived cathodic hydrogen can stimulate anaerobic bioremediation processes, such as reductive dechlorination.¹²⁷⁻¹²⁹ Specific bacteria act as electron shuttles to transfer electrons from NZVI *via* H₂ to the target contaminants, and thus exploit cathodic depolarization and contaminant degradation as metabolic niches. Furthermore, dissimilatory iron-reducing bacteria can also reactivate the iron surface that gets passivated by oxides to improve the mass transfer of contaminants to surface reactive sites and form surface-associated $Fe(\pi)$ to replenish abiotic reduction capacity.¹³⁰

Nano-enhanced thermal treatment

Thermal processes have been proven highly effective for rapidly treating organic pollutants *in situ*. Conventional thermal processes involve steam injection, electrical resistant heating, or natural gas addition and combustion.^{29,131–133} These treatments are often applied in low permeability zones, where other technologies requiring delivery of amendments are not feasible; however, the trade-off between rapid treatment potential offered by thermal processes and the high capital and energy requirements for these technologies may limit their application.

The unique electromagnetic hysteresis property of ferromagnetic ENMs (Fe, Ni, Cr, Sb, and various alloys) can provide thermally-enhanced in situ remediation of chlorinated VOCs (Fig. 5b). For example, NZVI delivered into an aquifer can generate heat through hysteresis loss under an applied electromagnetic field (EMF). Temperatures as high as 90 °C have been achieved in a laboratory feasibility study.¹³⁴ This enhances thermal dissolution from DNAPL source zones, desorption from VOC-sorbed soil, or volatilization from the vadose zone. The enhanced dissolution of VOCs plus enhanced reductive dechlorination by the NZVI increase degradation of tetrachloroethene (PCE) by ~60 fold compared to NZVI without EMF.134 NZVI mixed into surfactant foams can be used to deliver these ENMs into the unsaturated (vadose) zone, whereupon EMF irradiation can generate heat (temperatures up to 100 °C) and lead to a TCE volatilization flux that is 40 times greater than the process without using EMF.^{135,136} This provides a new opportunity for thermal treatment in the vadose zone where ERH is not typically applied. This enhancement could also be achieved in DNAPL source areas where ERH is traditionally applied, e.g. clay lenses. However, this will require new methods to deliver the ENMs to those source zones as discussed later. Note that NZVI enables the use of low frequency EMF (LF-EMF) for heating. This provides significant energy savings compared to alternative approaches such as radio frequency induced heating without NZVI.

Nano-enabled LF-EMF approaches can also have other benefits. Preliminary research suggests that LF-EMF accelerates H_2 production from NZVI and helps in flushing out NAPL sources as an alternative NAPL recovery technique.¹³⁷ As discussed above, H_2 can be further used for enhanced anaerobic bioremediation. For more sophisticated thermal- and bio-enhanced *in situ* remediation, core–shell nanomaterials (polymer/metal nanoparticles) could be designed to release nutrients during the magnetic induction heating and thus further promote rapid down-gradient biodegradation of VOCs in plumes.

Carbon-based nanomaterials alongside with EMF inputs can also enhance treatment of petroleum hydrocarboncontaminated sites. The unique dielectric properties of carbon, iron carbide, or other ENMs allow these to become superheated within the microwave field. For example, long chain (C12-C14) total petroleum hydrocarbons (TPH) above 1 wt% in soils (due to spills, tank/pipe leakages, etc.) weather slowly, and are only poorly biodegradable, which require remediation to meet "beneficial use" requirements. Upon addition of graphene to TPH contaminated soil, subsequent microwave irradiation could remove >90% of the TPH within minutes.¹⁰¹ The soil temperature rapidly increased to >100 °C and TPH is presumed to be removed by volatilization. Iron nanoparticles have recently been functionalized to selectively bind and detect hydrocarbons in the subsurface,¹⁰⁵ and could be a first step prior to external ENM activation and initiation of hydrocarbon removal. Longer-duration microwave exposure led to ignition of the soil, suggesting that microwave irradiation of ENM-amended soil can be used to initiate controlled smoldering, a reliable in situ or ex situ treatment process to remove TPH.^{101,138} Carbon nanotubes (CNTs), graphene, carbon nanofibers, and other carbon materials show different thermal heating profiles. CNTs added to water containing organic pollutants rapidly degraded these pollutants upon microwave irradiation, likely because high temperatures (>1000 °C) localized at the ENM surface formed hydroxyl radicals that oxidized the pollutants. The materials remained stable over numerous microwave treatment cycles, suggesting that the carbon materials can be reused.¹³⁹

In situ synthesis of nanomaterials in low K zones

Migration of contaminants in subsurface environments is largely affected by heterogeneity. A greater mass of contaminants may reside in high hydraulic conductivity (high K) zones. However, residual organic and inorganic pollutants, trapped in low hydraulic conductivity (low K) zones in the subsurface environment (e.g., clay lenses), serve as a continuous source of groundwater contamination. These low K source areas are notoriously difficult to treat, because it is difficult to deliver reagents into these areas, especially when they are surrounded by higher conductivity regions. For ENMs (which are solid particles), despite their small sizes, mixing effectiveness and mass transfer can be extremely limited in the low K areas due to interaction with the lithology of the saturated zone. Nevertheless, it may be possible to overcome the challenge of ENM delivery by synthesizing reactive nanomaterials in situ (Fig. 5c).

At environmentally relevant conditions (e.g., at near neutral pH), dissolved metals, such as iron and manganese, can spontaneously transform into particulate metal oxides through hydrolysis reactions¹⁴⁰ or into particulate metal sulfides when reacting with dissolved sulfide in anaerobic environments.^{141,142} In the presence of macromolecules, such as natural organic matter, these mineral particles can be stabilized at the nano-scale,^{143,144} and can be reactive toward a variety of chemicals. For example, iron nanocrystals, such as mackinawite,¹⁴⁵ pyrite,^{146,147} hematite,¹⁴⁸ and magnetite149,150 have been demonstrated to strongly adsorb and/or reduce organic and inorganic contaminants, and therefore have great potential for in situ remediation. In addition to adsorption and reduction, another common practice of remediating heavy metal and metalloid contamination is to sequester the dissolved ions and complexes to solid phase through precipitation. For instance, NZVI is an effective ENM for chromium remediation because NZVI not only reduces Cr(vi) to Cr(iii), but also generates Fe(iii) to co-precipitate with Cr(III) via hydrolysis reactions.^{151,152} Both heavy metal and metalloid contaminants, such as Cu, Pb, Cr, and As, can coprecipitate with Fe to form nanocrystals.¹⁵³⁻¹⁵⁵ Indeed, in situ precipitation of Fe(II) and S(-II) can form iron-sulfide coating onto quartz sands with little decrease in porosity, and this system can efficiently sequester As(III) from groundwater via both adsorption and precipitation.155

The premise of *in situ* formation of nanomaterials for site remediation is largely dependent on the effective delivery of

raw components and manipulation of the geochemical conditions to prevent formation of nanoparticles in undesired locations. Precipitation occurs through homogeneous and heterogeneous pathways in natural aquatic environments. Nanoparticles generated through heterogeneous precipitation are immobilized on mineral surfaces, while homogeneous precipitation occurs in the aqueous phase and results in nanoparticles with greater mobility. The relative dominance of the two precipitation pathways is determined and thus can be modulated by groundwater chemistry as well as by the surface chemistry of the minerals.^{153,156} Laboratory and pilot scale studies are needed to determine the delivery methods and geochemical conditions that allow *in situ* emplacement of reactive nanomaterials.

Enduring challenges and future perspectives

As discussed above, there are many opportunities to leverage advances in nanotechnology for *in situ* (as well as *ex situ*) remediation. However, there remains significant challenges to their effective and sustainable use. Any innovation at the nano-scale for subsurface remediation must consider barriers to ENM transport and distribution in porous media.

Poor mixing and distribution of injected reagents and the diffuse nature of the subsurface target contaminant remain a well-known barrier for *in situ* remediation technologies. This is because groundwater flow is typically laminar in unconsolidated media, and transverse mixing of injected materials is minimal.¹⁵⁷ This problem is potentially more detrimental for ENM delivery due to their low diffusion coefficients compared to soluble reagents and their tendency to agglomerate.^{158,159} These challenges have generally limited the effective delivery distance of ENMs to a few meters using typical doses (of 5 to 20 g L⁻¹)^{160,161} and injection strategies (*e.g.*, pneumatic fracturing, hydraulic fracturing, gravity feed, and direct injection by Geoprobe). Therefore, new approaches to delivering ENMs *in situ* need to be developed and tested.

Groundwater circulating well (GCW) technology presents an underexplored opportunity for improved delivery/emplacement control of ENMs (Fig. 5d). GCW is an *in situ* treatment process for remediating aquifers contaminated with volatile hydrocarbons.^{161,162} A common embodiment of a GCW consists of a well, through which groundwater is extracted from the bottom *via* a screen with an in-well circulation pump, and is reinjected into the aquifer through another screen located higher up in the aquifer. This creates a circulating flow region within the capture zone surrounding the well. LNAPL, DNAPL, and dissolved organics within the capture zone can be removed by stripping within the GCWs.

There is potential to use GCW's to deliver ENMs that sequester and immobilize contaminants, or to locate and detect or encapsulate NAPL. ENMs and GCWs could be used in combination to create large *in situ* reactive zones for groundwater treatment. The advantage of this approach over the injection methods currently used is that the injected concentration of ENMs can be kept low to maximize the infiltration rate of the particles. For example, a 10 mg L^{-1} ENM slurry with a flow rate of $\sim 4 \text{ Lmin}^{-1}$ can theoretically deliver and emplace 3 kg of ENM in a 10 m³ region in about 50 days. This approach also has the advantage of being able to deliver reactive ENMs at a low rate into a source zone without unwanted impacts on the local hydrogeology that can arise from injection of higher concentration ENM slurries. To be effective, the physical structure and surface chemistry of ENMs need to be carefully controlled to minimize aggregation and straining by the aquifer medium for maximum penetration into the contaminated regions. Methods to target ENMS to entrapped DNAPL have been demonstrated in the laboratory.¹⁶³ Aquifer pretreatment, e.g., polymer flushing, may also enhance delivery by decreasing attachment to the aquifer media surfaces and decrease straining.¹⁶⁴ There is a need to identify the optimal ENM properties and GCW operating conditions under field conditions.

Other challenges of applying ENMs for subsurface remediation include materials cost, sustainability, readiness and safety issues related to handling ENMS, and technology acceptance adoption. Currently, ENMs can cost more than the traditional remediation reagents. However, if small ENM quantities enable treatment where no other options exist, or can significantly shorten the time to achieve remediation targets, then there is an economic incentive to adoption. Additional methods to lower costs associated with ENM use must be explored, including increasing the number of wellpublicized early successes that motivate demand and enhance the economy of scales, avoiding the need for high purity materials (making ENMs is inexpensive, separating and purifying them is expensive), identifying methods to reuse ENMs (e.g. by immobilizing them in reactors for above ground use in pump and treat scenarios), using only small amounts of ENMs to improve the performance of existing remediation technologies, and increasing selectivity to enhance transformation capacity and decrease amounts of ENMs required for treatment. It should be noted that the cost of "reagents" for a remediation project is rarely the dominant contributor of the overall cost. This is likely to be true for ENMbased remediation strategies as well. Monitoring costs are often the most significant, so remediating and closing a site faster can ultimately provide cost savings even in the "reagents" cost more.⁶⁹ A greater number of pilot scale studies can provide the cost and performance data needed to make this determination.

In situ remediation using NZVI has largely been accepted by regulators across the globe, in part because iron is a byproduct which is already naturally occurring in groundwater. Many other engineered nanomaterials have relatively low risk to drinking water supplies.¹⁶⁵ Use of less abundant metals in ENMs may pose perception or regulatory barriers. In addition, uncertainty about the potential impacts of ENMs on human health and ecosystems that must be addressed.^{166,167} These problems should be addressable with early and continuous stakeholder engagement, and by deploying "safe by

. .

design" approaches for ENMs that can manage the tradeoffs between high reactivity and greater toxicity potential. Similar challenges exist in the use of advanced materials for human medicinal applications,¹⁶⁸ and as such there has been a move toward porous nano-SiO₂, nano-cellulose, and liposomes in foods¹⁶⁹ and medicine¹⁷⁰ as delivery devices or additives. Liposomes can effectively deliver hydrophobic packages within nanoparticles with polar surfaces, and similar concepts could be applied in subsurface remediation – although few reports exist.

Sustainability of remediation approaches is an important consideration.¹⁷¹ Therefore, methods to synthesize ENMs, deliver these to the site (or synthesize on site), and form these in situ in an efficient way, continue to be pursued. Benefitcost assessments, such as life cycle techno-economic analysis for ENM-enabled remediation should be performed for proposed ENM-enabled solutions, including consideration of ENM exposure risks.¹⁷² Finally, effective technology adoption strategies must be developed. Techno-economic analysis is one tool to promote technology adoption once the required data are available (e.g. economy of scale, achievable selectivity, etc.), but broad stakeholder engagement and wellmonitored pilot scale testing will be required to gain broader stakeholder acceptance (including site owners, regulators, and the public) of these new technologies for in situ remediation. Pilot-scale field-testing is needed to demonstrate the long-term efficacy of proposed ENM-enabled remediation approaches; e.g., to ensure that contaminants are completely degraded or that they remain sequestered for long times and to identify any unwanted impacts from the treatment. Researchers, practitioners, regulators, and all stakeholders need to participate in technology development to create a situation of "technology pull" into the market to solve real-world problems, as opposed to a "technology push" scenario where creators of a technology may overstate its benefits or apply it in a non-ideal setting to help diffuse the technology into the market.

Despite these challenges, nano-enabled remediation technologies will ultimately provide approaches for a broad range of legacy and emerging environmental contaminants, and can potentially provide novel solutions where no alternatives currently exist. The potential to synthesize ENMs with novel and multifunctional properties, and to use them in unique capacities, or to enhance existing remediation tools, make these highly valuable in the groundwater remediation tool kit. These technologies should continue to be developed and tested to discern "hype" from feasible opportunities and determine realistic performance expectations for *in situ* remediation technologies.

List of acronyms

AOPs	Advanced oxidation processes
BPA	Bisphenol A
BTEX	Benzene, toluene, ethylbenzene, and xylene
CNTs	Carbon nanotubes

DNAPL	Dense non-aqueous phase liquid
EMF	Electromagnetic field
ENMs	Engineered nanomaterials
EOR	Enhanced oil recovery
ERT	Electrical resistivity tomography
GCWs	Groundwater circulating walls
High K	High hydraulic conductivity
ISCO	In situ chemical oxidation
LF-EMF	Low frequency electromagnetic field
LNAPL	Light non-aqueous phase liquid
Low K	Low hydraulic conductivity
MIP	Molecularly imprinted polymer
MNA	Monitored natural attenuation
MOFs	Metal–organic frameworks
NAPL	Non-aqueous phase liquid
NZVI	Nanoscale zero-valent iron
PAHs	Polycyclic aromatic hydrocarbons
PCE	Tetrachloroethene
PFASs	Per- and poly-fluoroalkyl substances
PRB	Permeable reactive barrier
R&D	Research and development
TCE	Trichloroethene
TPH	Total petroleum hydrocarbons
VOCs	Volatile organic compounds

Conflicts of interest

There are no conflicts to declare.

Acknowledgements

This work was sponsored by the NSF Nanosystems Engineering Research Center for Nanotechnology-Enabled Water Treatment (ERC-1449500). We gratefully acknowledged financial support from the National Natural Science Foundation of China (41603099 and 21425729), the 111 Program of the Ministry of Education of China (T2017002), and the NSF Center for Environmental Implications of Nanotechnology (EF-1266252) and NanoFARM (CBET-1530563).

References

- 1 National Research Council, *Alternatives for managing the nation's complex contaminated groundwater sites*, National Academies Press, 2013.
- 2 F. Coulon, K. Jones, H. Li, Q. Hu, J. Gao, F. Li, M. Chen, Y. G. Zhu, R. Liu, M. Liu, K. Canning, N. Harries, P. Bardos, P. Nathanail, R. Sweeney, D. Middleton, M. Charnley, J. Randall, M. Richell, T. Howard, I. Martin, S. Spooner, J. Weeks, M. Cave, F. Yu, F. Zhang, Y. Jiang, P. Longhurst, G. Prpich, R. Bewley, J. Abra and S. Pollard, China's soil and groundwater management challenges: Lessons from the UK's experience and opportunities for China, *Environ. Int.*, 2016, 91, 196–200.
- 3 C. Xu, W. Yang, L. Zhu, A. L. Juhasz, L. Q. Ma, J. Wang and A. Lin, Remediation of polluted soil in China: Policy and technology bottlenecks, *Environ. Sci. Technol.*, 2017, 51, 14027–14029.

- Perspective
 - 4 Y. Song, D. Hou, J. Zhang, D. O'Connor, G. Li, Q. Cu, S. Li and P. Liu, Environmental and socio-economic sustainability appraisal of contaminated land remediation strategies: A case study at a mega-site in China, *Sci. Total Environ.*, 2018, **610**, 391–401.
 - 5 X. Zhai, Z. Li, B. Huang, N. Luo, M. Huang, Q. Zhang and G. Zeng, Remediation of multiple heavy metal-contaminated soil through the combination of soil washing and in situ immobilization, *Sci. Total Environ.*, 2018, 635, 92–99.
 - 6 O. M. Rodriguez-Narvaez, J. Manuel Peralta-Hernandez, A. Goonetilleke and E. R. Bandala, Treatment technologies for emerging contaminants in water: A review, *Chem. Eng. J.*, 2017, 323, 361–380.
 - 7 D. O'Connor, D. Hou, Y. S. Ok, Y. Song, A. K. Sarmah, X. Li and F. M. G. Tack, Sustainable in situ remediation of recalcitrant organic pollutants in groundwater with controlled release materials: A review, *J. Controlled Release*, 2018, 283, 200–213.
 - 8 H. F. Stroo, A. Leeson, J. A. Marqusee, P. C. Johnson, C. H. Ward, M. C. Kavanaugh, T. C. Sale, C. J. Newell, K. D. Pennell, C. A. Lebron and M. Unger, Chlorinated ethene source remediation: Lessons learned, *Environ. Sci. Technol.*, 2012, 46, 6438–6447.
 - 9 J. Maire, A. Joubert, D. Kaifas, T. Invernizzi, J. Marduel, S. Colombano, D. Cazaux, C. Marion, P. Y. Klein, A. Dumestre and N. Fatin-Rouge, Assessment of flushing methods for the removal of heavy chlorinated compounds DNAPL in an alluvial aquifer, *Sci. Total Environ.*, 2018, 612, 1149–1158.
- 10 Y. Sheng, X. Zhang, X. Zhai, F. Zhang, G. Li and D. Zhang, A mobile, modular and rapidly-acting treatment system for optimizing and improving the removal of non-aqueous phase liquids (NAPLs) in groundwater, *J. Hazard. Mater.*, 2018, 360, 639–650.
- 11 G. Pei, Y. Zhu, X. Cai, W. Shi and H. Li, Surfactant flushing remediation of o-dichlorobenzene and p-dichlorobenzene contaminated soil, *Chemosphere*, 2017, **185**, 1112–1121.
- 12 D. M. Kahler and Z. J. Kabala, Acceleration of groundwater remediation by deep sweeps and vortex ejections induced by rapidly pulsed pumping, *Water Resour. Res.*, 2016, 52, 3930–3940.
- 13 K. D. Pennell, N. L. Capiro and D. I. Walker, in *Chlorinated* Solvent Source Zone Remediation, 2014, vol. 7, pp. 353–394.
- 14 P. C. Johnson, Assessment of the contributions of volatilization and biodegradation to in situ air sparging performance, *Environ. Sci. Technol.*, 1998, 32, 276–281.
- 15 R. Bajagain, Y. Park and S. W. Jeong, Feasibility of oxidation-biodegradation serial foam spraying for total petroleum hydrocarbon removal without soil disturbance, *Sci. Total Environ.*, 2018, **626**, 1236–1242.
- 16 F. Rey, C. Bifulco, G. B. Bischetti, F. Bourrier, G. De Cesare, F. Florineth, F. Graf, M. Marden, S. B. Mickovski, C. Phillips, K. Peklo, J. Poesen, D. Polster, F. Preti, H. P. Rauch, P. Raymond, P. Sangalli, G. Tardio and A. Stokes, Soil and water bioengineering: Practice and research needs for reconciling natural hazard control and ecological restoration, *Sci. Total Environ.*, 2019, 648, 1210–1218.

- 17 V. Poza-Nogueiras, E. Rosales, M. Pazos and M. A. Sanroman, Current advances and trends in electro-Fenton process using heterogeneous catalysts A review, *Chemosphere*, 2018, 201, 399–416.
- 18 P. K. Rai, J. Lee, S. K. Kailasa, E. E. Kwon, Y. F. Tsang, Y. S. Ok and K. H. Kim, A critical review of ferrate(VI)-based remediation of soil and groundwater, *Environ. Res.*, 2018, 160, 420–448.
- 19 Y. Wu, X. Jing, C. Gao, Q. Huang and P. Cai, Recent advances in microbial electrochemical system for soil bioremediation, *Chemosphere*, 2018, 211, 156–163.
- 20 Q. Zhang, W. Zhou, Y. Cui, C. Lyu, T. Liu, R. Zhang, R. Zhang, J. Zheng, Z. Shi, C. Lu and L. Guo, Iron triad nanomaterials and their sustainable application in the environment, *Environ. Sci.: Nano*, 2018, 5, 246–256.
- 21 F. E. Loffler and E. A. Edwards, Harnessing microbial activities for environmental cleanup, *Curr. Opin. Biotechnol.*, 2006, 17, 274–284.
- 22 D. Fan, E. J. Gilbert and T. Fox, Current state of in situ subsurface remediation by activated carbon-based amendments, *J. Environ. Manage.*, 2017, **204**, 793–803.
- 23 F. R. Oliveira, A. K. Patel, D. P. Jaisi, S. Adhikari, H. Lu and S. K. Khanal, Environmental application of biochar: Current status and perspectives, *Bioresour. Technol.*, 2017, 246, 110–122.
- 24 L. P. P. Sumaraj, Influence of surface chemistry of carbon materials on their interactions with inorganic nitrogen contaminants in soil and water, *Chemosphere*, 2017, 184, 532–547.
- 25 H. Li, X. Dong, E. B. da Silva, L. M. de Oliveira, Y. Chen and L. Q. Ma, Mechanisms of metal sorption by biochars: Biochar characteristics and modifications, *Chemosphere*, 2017, 178, 466–478.
- 26 M. Mon, R. Bruno, J. Ferrando-Soria, D. Armentano and E. Pardo, Metal-organic framework technologies for water remediation: Towards a sustainable ecosystem, *J. Mater. Chem. A*, 2018, 6, 4912–4947.
- 27 D. O'Connor, T. Peng, J. Zhang, D. C. W. Tsang, D. S. Alessi, Z. Shen, N. S. Bolan and D. Hou, Biochar application for the remediation of heavy metal polluted land: A review of in situ field trials, *Sci. Total Environ.*, 2018, **619**, 815–826.
- 28 F. Fedrizzi, D. T. Ramos, H. S. C. Lazzarin, M. Fernandes, C. Larose, T. M. Vogel and H. X. Corseuil, A modified approach for in situ chemical oxidation coupled to biodegradation enhances light nonaqueous phase liquid source zone remediation, *Environ. Sci. Technol.*, 2017, 51, 463–472.
- 29 L. Liu, W. Li, W. Song and M. Guo, Remediation techniques for heavy metal-contaminated soils: Principles and applicability, *Sci. Total Environ.*, 2018, 633, 206–219.
- 30 F. Obiri-Nyarko, S. J. Grajales-Mesa and G. Malina, An overview of permeable reactive barriers for in situ sustainable groundwater remediation, *Chemosphere*, 2014, 111, 243–259.
- 31 D. M. Angelucci and M. C. Tomei, Regeneration strategies of polymers employed in ex-situ remediation of

contaminated soil: Bioregeneration versus solvent extraction, J. Environ. Manage., 2015, 159, 169–177.

- 32 E. V. dos Santos, C. Saez, P. Canizares, D. R. da Silva, C. A. Martinez-Huitle and M. A. Rodrigo, Treatment of ex-situ soil-washing fluids polluted with petroleum by anodic oxidation, photolysis, sonolysis and combined approaches, *Chem. Eng. J.*, 2017, **310**, 581–588.
- 33 C. Trellu, E. Mousset, Y. Pechaud, D. Huguenot, E. D. van Hullebusch, G. Esposito and M. A. Oturan, Removal of hydrophobic organic pollutants from soil washing/flushing solutions: A critical review, *J. Hazard. Mater.*, 2016, 306, 149–174.
- 34 F. Chen, M. Tan, J. Ma, G. Li and J. Qu, Restoration of manufactured gas plant site soil through combined ultrasound-assisted soil washing and bioaugmentation, *Chemosphere*, 2016, 146, 289–299.
- 35 M. Trojanowicz, A. Bojanowska-Czajka, I. Bartosiewicz and K. Kulisa, Advanced oxidation/reduction processes treatment for aqueous perfluorooctanoate (PFOA) and perfluorooctanesulfonate (PFOS) - A review of recent advances, *Chem. Eng. J.*, 2018, 336, 170–199.
- 36 A. M. Trautmann, H. Schell, K. R. Schmidt, K. M. Mangold and A. Tiehm, Electrochemical degradation of perfluoroalkyl and polyfluoroalkyl substances (PFASs) in groundwater, *Water Sci. Technol.*, 2015, 71, 1569–1575.
- K. H. Kucharzyk, R. Darlington, M. Benotti, R. Deeb and E. Hawley, Novel treatment technologies for PFAS compounds: A critical review, *J. Environ. Manage.*, 2017, 204, 757–764.
- 38 T. R. Green, M. Taniguchi, H. Kooi, J. J. Gurdak, D. M. Allen, K. M. Hiscock, H. Treidel and A. Aureli, Beneath the surface of global change: Impacts of climate change on groundwater, *J. Hydrol.*, 2011, 405, 532–560.
- 39 S. Barnie, J. Zhang, H. Wang, H. Yin and H. Chen, The influence of pH, co-existing ions, ionic strength, and temperature on the adsorption and reduction of hexavalent chromium by undissolved humic acid, *Chemosphere*, 2018, 212, 209–218.
- 40 Y. Xie, H. Dong, G. Zeng, L. Tang, Z. Jiang, C. Zhang, J. Deng, L. Zhang and Y. Zhang, The interactions between nanoscale zero-valent iron and microbes in the subsurface environment: A review, *J. Hazard. Mater.*, 2017, 321, 390–407.
- 41 T. A. Bruton and D. L. Sedlak, Treatment of perfluoroalkyl acids by heat-activated persulfate under conditions representative of in situ chemical oxidation, *Chemosphere*, 2018, **206**, 457–464.
- 42 W. Zhang, X. Ruan, Y. Bai and L. Yin, The characteristics and performance of sustainable-releasing compound carbon source material applied on groundwater nitrate in-situ remediation, *Chemosphere*, 2018, 205, 635–642.
- 43 X. Zhao, W. Liu, Z. Cai, B. Han, T. Qian and D. Zhao, An overview of preparation and applications of stabilized zero-valent iron nanoparticles for soil and groundwater remediation, *Water Res.*, 2016, **100**, 245–266.
- 44 D. Jiang, G. Zeng, D. Huang, M. Chen, C. Zhang, C. Huang and J. Wan, Remediation of contaminated soils by

enhanced nanoscale zero valent iron, *Environ. Res.*, 2018, 163, 217–227.

- 45 Y. Mu, F. Jia, Z. Ai and L. Zhang, Iron oxide shell mediated environmental remediation properties of nano zero-valent iron, *Environ. Sci.: Nano*, 2017, 4, 27–45.
- 46 F. Tatti, M. P. Papini, G. Sappa, M. Raboni, F. Arjmand and P. Viotti, Contaminant back-diffusion from lowpermeability layers as affected by groundwater velocity: A laboratory investigation by box model and image analysis, *Sci. Total Environ.*, 2018, 622, 164–171.
- 47 M. Wu, J. Wu and J. Wu, Simulation of DNAPL migration in heterogeneous translucent porous media based on estimation of representative elementary volume, *J. Hydrol.*, 2017, 553, 276–288.
- 48 C. V. Henri, D. Fernandez-Garcia and F. P. J. de Barros, Assessing the joint impact of DNAPL source-zone behavior and degradation products on the probabilistic characterization of human health risk, *Adv. Water Resour.*, 2016, **88**, 124–138.
- 49 A. Kokkinaki, D. M. O'Carroll, C. J. Werth and B. E. Sleep, Coupled simulation of DNAPL infiltration and dissolution in three-dimensional heterogeneous domains: Process model validation, *Water Resour. Res.*, 2013, 49, 7023–7036.
- 50 T. Phenrat, A. Cihan, H. J. Kim, M. Mital, T. Illangasekare and G. V. Lowry, Transport and deposition of polymermodified Fe⁰ nanoparticles in 2-D heterogeneous porous media: Effects of particle concentration, Fe⁰ content, and coatings, *Environ. Sci. Technol.*, 2010, 44, 9086–9093.
- 51 S. Bhattacharjee and S. Ghoshal, Optimal design of sulfidated nanoscale zerovalent iron for enhanced trichloroethene degradation, *Environ. Sci. Technol.*, 2018, 52, 11078–11086.
- 52 C. C. Hwang, G. Ruan, L. Wang, H. Zheng, E. L. G. Samuel, C. Xiang, W. Lu, W. Kasper, K. Huang, Z. Peng, Z. Schaefer, A. T. Kan, A. A. Marti, M. S. Wong, M. B. Tomson and J. M. Tour, Carbon-based nanoreporters designed for subsurface hydrogen sulfide detection, *ACS Appl. Mater. Interfaces*, 2014, 6, 7652–7658.
- 53 J. M. Berlin, J. Yu, W. Lu, E. E. Walsh, L. Zhang, P. Zhang, W. Chen, A. T. Kan, M. S. Wong, M. B. Tomson and J. M. Tour, Engineered nanoparticles for hydrocarbon detection in oil-field rocks, *Energy Environ. Sci.*, 2011, 4, 505–509.
- 54 C. C. Hwang, L. Wang, W. Lu, G. Ruan, G. C. Kini, C. Xiang, E. L. G. Samuel, W. Shi, A. T. Kan, M. S. Wong, M. B. Tomson and J. M. Tour, Highly stable carbon nanoparticles designed for downhole hydrocarbon detection, *Energy Environ. Sci.*, 2011, 4, 505–509.
- 55 J. Plazas-Tuttle, L. S. Rowles, III, H. Chen, J. H. Bisesi Jr., T. Sabo-Attwood and N. B. Saleh, Dynamism of stimuliresponsive nanohybrids: environmental implications, *Nano-materials*, 2015, 5, 1102–1123.
- 56 E. Burello, Computational design of safer nanomaterials, *Environ. Sci.: Nano*, 2015, 2, 454–462.
- 57 P. C. Chen, X. Liu, J. L. Hedrick, Z. Xie, S. Wang, Q. Y. Lin, M. C. Hersam, V. P. Dravid and C. A. Mirkin, Polyelemental nanoparticle libraries, *Science*, 2016, 352, 1565–1569.

- 58 A. Vyatskikh, S. Delalande, A. Kudo, X. Zhang, C. M. Portela and J. R. Greer, Additive manufacturing of 3D nanoarchitected metals, *Nat. Commun.*, 2018, 9, 593.
- 59 P. J. S. Lepper, Germany: Fraunhofer-institute molecular biology and A. Ecology, *Manual on the methodological frame*work to derive environmental quality standards for priority substances in accordance with Article 16 of the Water Framework Directive (2000/60/EC), 2005.
- 60 J. T. Andersson and C. J. P. A. C. Achten, Time to say goodbye to the 16 EPA PAHs? Toward an up-to-date use of PACs for environmental purposes, *Polycyclic Aromat. Compd.*, 2015, 35, 330–354.
- 61 N. Aich, J. Plazas-Tuttle, J. R. Lead and N. B. Saleh, A critical review of nanohybrids: Synthesis, applications and environmental implications, *Environ. Chem.*, 2014, **11**, 609–623.
- 62 C. Song, P. Chen, C. Wang and L. Zhu, Photodegradation of perfluorooctanoic acid by synthesized TiO₂-MWCNT composites under 365 nm UV irradiation, *Chemosphere*, 2012, 86, 853–859.
- 63 D. Huang, G. A. de Vera, C. Chu, Q. Zhu, E. Stavitski, J. Mao, H. Xin, J. A. Spies, C. A. Schmuttenmaer, J. Niu, G. L. Haller and J.-H. Kim, Single-atom Pt catalyst for effective C-F Bond activation via hydrodefluorination, *ACS Catal.*, 2018, 8, 9353–9358.
- 64 J. Liu, S. Cheng, N. Cao, C. Geng, C. He, Q. Shi, C. Xu, J. Ni, R. M. DuChanois, M. Elimelech and H. Zhao, Actinia-like multifunctional nanocoagulant for single-step removal of water contaminants, *Nat. Nanotechnol.*, 2019, 14, 64–71.
- 65 Y. Huang, A. N. Fulton and A. A. Keller, Simultaneous removal of PAHs and metal contaminants from water using magnetic nanoparticle adsorbents, *Sci. Total Environ.*, 2016, 571, 1029–1036.
- 66 Y. Liu and G. V. Lowry, Effect of particle age (Fe⁰ content) and solution pH on NZVI reactivity: H₂ evolution and TCE dechlorination, *Environ. Sci. Technol.*, 2006, **40**, 6085–6090.
- 67 Z. H. Diao, X. R. Xu, D. Jiang, L. J. Kong, Y. X. Sun, Y. X. Hu, Q. W. Hao and H. Chen, Bentonite-supported nanoscale zero-valent iron/persulfate system for the simultaneous removal of Cr(VI) and phenol from aqueous solutions, *Chem. Eng. J.*, 2016, 302, 213–222.
- 68 Z. Li, L. Wang, J. Meng, X. Liu, J. Xu, F. Wang and P. Brookes, Zeolite-supported nanoscale zero-valent iron: New findings on simultaneous adsorption of Cd(II), Pb(II), and As(III) in aqueous solution and soil, *J. Hazard. Mater.*, 2018, 344, 1–11.
- 69 R. L. Siegrist, M. Crimi and T. J. Simpkin, *In situ chemical* oxidation for groundwater remediation, Springer Science & Business Media, 2011.
- 70 K. Z. Elwakeel and E. Guibal, Selective removal of Hg(II) from aqueous solution by functionalized magnetic-macromolecular hybrid material, *Chem. Eng. J.*, 2015, 281, 345–359.
- 71 S. Ma, Q. Chen, H. Li, P. Wang, S. M. Islam, Q. Gu, X. Yang and M. G. Kanatzidis, Highly selective and efficient heavy metal capture with polysulfide intercalated layered double hydroxides, *J. Mater. Chem. A*, 2014, 2, 10280–10289.

- 72 Q. Yuan, P. Li, J. Liu, Y. Lin, Y. Cai, Y. Ye and C. Liang, Facet-dependent selective adsorption of Mn-doped α -Fe₂O₃ nanocrystals toward heavy-metal ions, *Chem. Mater.*, 2017, 29, 10198–10205.
- 73 C. Y. Chiu, H. Wu, Z. Yao, F. Zhou, H. Zhang, V. Ozolins and Y. Huang, Facet-selective adsorption on noble metal crystals guided by electrostatic potential surfaces of aromatic molecules, *J. Am. Chem. Soc.*, 2013, 135, 15489–15500.
- 74 T. Hatanaka, A. Matsugami, T. Nonaka, H. Takagi, F. Hayashi, T. Tani and N. Ishida, Rationally designed mineralization for selective recovery of the rare earth elements, *Nat. Commun.*, 2017, **8**, 15670.
- 75 W. Liu, Y. Wang, Z. Bai, Y. Li, Y. Wang, L. Chen, L. Xu, J. Diwu, Z. Chai and S. Wang, Hydrolytically stable luminescent cationic metal organic framework for highly sensitive and selective sensing of chromate anions in natural water systems, *ACS Appl. Mater. Interfaces*, 2017, 9, 16448–16457.
- 76 H. Ouyang, N. Chen, G. Chang, X. Zhao, Y. Sun, S. Chen, H. Zhang and D. Yang, Selective capture of toxic selenite anions by bismuth-based metal-organic frameworks, *Angew. Chem., Int. Ed.*, 2018, 57, 13197–13201.
- 77 F. Duan, C. Chen, X. Zhao, Y. Yang, X. Liu and Y. Qin, Water-compatible surface molecularly imprinted polymers with synergy of bi-functional monomers for enhanced selective adsorption of bisphenol A from aqueous solution, *Environ. Sci.: Nano*, 2016, 3, 213–222.
- 78 D. Fan, G. O. B. Johnson, P. G. Tratnyek and R. L. Johnson, Sulfidation of nano zerovalent iron (nZVI) for improved selectivity during in-situ chemical reduction (ISCR), *Environ. Sci. Technol.*, 2016, **50**, 9558–9565.
- 79 P. Hu, H. Su, Z. Chen, C. Yu, Q. Li, B. Zhou, P. J. J. Alvarez and M. Long, Selective degradation of organic pollutants using an efficient metal-free catalyst derived from carbonized polypyrrole via peroxymonosulfate activation, *Environ. Sci. Technol.*, 2017, 51, 11288–11296.
- 80 L. S. Zhang, Y. Fang, Y. Zhou and B. C. Ye, Improvement of the stabilization and activity of protocatechuate 3,4-dioxygenase isolated from rhizobium sp LMB-1 and immobilized on Fe_3O_4 nanoparticles, *Appl. Biochem. Biotechnol.*, 2017, **183**, 1035–1048.
- 81 L. Zhou, J. Li, J. Gao, H. Liu, S. Xue, L. Ma, G. Cao, Z. Huang and Y. Jiang, Facile oriented immobilization and purification of His-tagged organophosphohydrolase on viruslike mesoporous silica nanoparticles for organophosphate bioremediation, *ACS Sustainable Chem. Eng.*, 2018, 6, 13588–13598.
- 82 G. Li, P. Ma, Y. He, Y. Zhang, Y. Luo, C. Zhang and H. Fan, Enzyme-nanowire mesocrystal hybrid materials with an extremely high biocatalytic activity, *Nano Lett.*, 2018, **18**, 5919–5926.
- 83 X. Hua, M. A. Bevan and J. Frechette, Competitive adsorption between nanoparticles and surface active ions for the oil-water interface, *Langmuir*, 2018, 34, 4830–4842.

Published on 11 April 2019. Downloaded on 5/28/2019 6:11:35 PM

- 84 E. C. Nelson, S. Ghoshal, J. C. Edwards, G. X. Marsh and R. G. Luthy, Chemical characterization of coal tar-water interfacial films, *Environ. Sci. Technol.*, 1996, 30, 1014–1022.
- 85 S. Bhattacharjee and S. Ghoshal, Phase transfer of palladized nanoscale zerovalent iron for environmental remediation of trichloroethene, *Environ. Sci. Technol.*, 2016, 50, 8631–8639.
- 86 P. J. J. Alvarez and W. A. Illman, Bioremediation and natural attenuation: Process fundamentals and mathematical models, John Wiley & Sons, 2005.
- 87 S. K. Subramanian, Y. Li and L. M. Cathles, Assessing preferential flow by simultaneously injecting nanoparticle and chemical tracers, *Water Resour. Res.*, 2013, **49**, 29–42.
- 88 C. Yao, Y. Zhao, G. Lei, T. S. Steenhuis and L. M. Cathles, Inert carbon nanoparticles for the assessment of preferential flow in saturated dual-permeability porous media, *Ind. Eng. Chem. Res.*, 2017, 56, 7365–7374.
- 89 Y. V. Li, L. M. Cathles and L. A. Archer, Nanoparticle tracers in calcium carbonate porous media, *J. Nanopart. Res.*, 2014, 16, 1677–1690.
- 90 N. J. Bero, M. D. Ruark and B. Lowery, Bromide and chloride tracer application to determine sufficiency of plot size and well depth placement to capture preferential flow and solute leaching, *Geoderma*, 2016, 262, 94–100.
- 91 L. Pfister, J. J. McDonnell, S. Wrede, D. Hlubikova, P. Matgen, F. Fenicia, L. Ector and L. Hoffmann, The rivers are alive: On the potential for diatoms as a tracer of water source and hydrological connectivity, *Hydrol. Processes*, 2009, 23, 2841–2845.
- 92 J. Olsen, I. Seierstad, B. Vinther, S. Johnsen and J. Heinemeier, Memory effect in deuterium analysis by continuous flow isotope ratio measurement, *Int. J. Mass Spectrom.*, 2006, 254, 44–52.
- 93 J. W. Kirchner, X. H. Feng and C. Neal, Catchment-scale advection and dispersion as a mechanism for fractal scaling in stream tracer concentrations, *J. Hydrol.*, 2001, 254, 82–101.
- 94 R. Liao, P. Yang, W. Wu, D. Luo and D. Yang, A DNA tracer system for hydrological environment investigations, *Environ. Sci. Technol.*, 2018, 52, 1695–1703.
- 95 X. Z. Kong, C. A. Deuber, A. Kittila, M. Somogyvari, G. Mikutis, P. Bayer, W. J. Stark and M. O. Saar, Tomographic reservoir imaging with DNA-labeled silica nanotracers: The first field validation, *Environ. Sci. Technol.*, 2018, 52, 13681–13689.
- 96 C. Power, J. I. Gerhard, M. Karaoulis, P. Tsourlos and A. Giannopoulos, Evaluating four-dimensional time-lapse electrical resistivity tomography for monitoring DNAPL source zone remediation, *J. Contam. Hydrol.*, 2014, 162, 27–46.
- 97 Y. Lu, Y. Mei, M. Drechsler and M. Ballauff, Thermosensitive core-shell particles as carriers for Ag nanoparticles: Modulating the catalytic activity by a phase transition in networks, *Angew. Chem., Int. Ed.*, 2006, 45, 813–816.
- 98 S. Amemori, K. Kokado and K. Sada, Fundamental molecular design for precise control of

thermoresponsiveness of organic polymers by using ternary systems, *J. Am. Chem. Soc.*, 2012, **134**, 8344–8347.

- 99 H. L. Pu, W. L. Chiang, B. Maiti, Z. X. Liao, Y. C. Ho, M. S. Shim, E. Y. Chuang, Y. Xia and H. W. Sung, Nanoparticles with dual responses to oxidative stress and reduced pH for drug release and anti-inflammatory applications, *ACS Nano*, 2014, 8, 1213–1221.
- 100 C. Edlinger, T. Einfalt, M. Spulber, A. Car, W. Meier and C. G. Palivan, Biomimetic strategy to reversibly trigger functionality of catalytic nanocompartments by the insertion of pH-responsive biovalves, *Nano Lett.*, 2017, 17, 5790–5798.
- 101 O. G. Apul, A. G. Delgado, J. Kidd, F. Alam, P. Dahlen and P. Westerhoff, Carbonaceous nano-additives augment microwave-enabled thermal remediation of soils containing petroleum hydrocarbons, *Environ. Sci.: Nano*, 2016, 3, 997–1002.
- 102 M. Shen, L. Fu, J. Tang, M. Liu, Y. Song, F. Tian, Z. Zhao, Z. Zhang and D. D. J. J. O. H. M. Dionysiou, Microwave hydrothermal-assisted preparation of novel spinel-NiFe₂O₄/ natural mineral composites as microwave catalysts for degradation of aquatic organic pollutants, *J. Hazard. Mater.*, 2018, **350**, 1–9.
- 103 J. Chen, S. Xue, Y. Song, M. Shen, Z. Zhang, T. Yuan, F. Tian and D. D. J. J. O. H. M. Dionysiou, Microwave-induced carbon nanotubes catalytic degradation of organic pollutants in aqueous solution, *J. Hazard. Mater.*, 2016, **310**, 226–234.
- 104 P. P. Falciglia, P. Scandura and F. G. A. Vagliasindi, Modelling and preliminary technical, energy and economic considerations for full-scale in situ remediation of lowdielectric hydrocarbon-polluted soils by microwave heating (MWH) technique, J. Soils Sediments, 2018, 18, 2350–2360.
- 105 S. Linley, A. Holmes, T. Leshuk, W. Nafo, N. R. Thomson, A. Al-Mayah, K. McVey, K. Sra and F. X. Gu, Targeted nanoparticle binding & detection in petroleum hydrocarbon impacted porous media, *Chemosphere*, 2019, 215, 353–361.
- 106 S. Barba, M. Carvela, J. Villasenor, M. A. Rodrigo and P. Canizares, Improvement of the electro-bioremediation process of a non-polar herbicide-polluted soil by means of surfactant addition, *Sci. Total Environ.*, 2019, 650, 1961–1968.
- 107 Y. Gou, S. Yang, Y. Cheng, Y. Song, P. Qiao, P. Li and J. Ma, Enhanced anoxic biodegradation of polycyclic aromatic hydrocarbons (PAHs) in aged soil pretreated by hydrogen peroxide, *Chem. Eng. J.*, 2019, 356, 524–533.
- 108 T. F. Marcet, N. L. Capiro, Y. Yang, F. E. Loffler and K. D. Pennell, Impacts of low-temperature thermal treatment on microbial detoxification of tetrachloroethene under continuous flow conditions, *Water Res.*, 2018, 145, 21–29.
- 109 R. Medina, P. M. David Gara, A. Jose Fernandez-Gonzalez, J. Alejandra Rosso and M. Teresa Del Panno, Remediation of a soil chronically contaminated with hydrocarbons through persulfate oxidation and bioremediation, *Sci. Total Environ.*, 2018, **618**, 518–530.
- 110 F. Polli, D. Zingaretti, S. Crognale, L. Pesciaroli, A. D'Annibale, M. Petruccioli and R. Baciocchi, Impact of the

Fenton-like treatment on the microbial community of a diesel-contaminated soil, *Chemosphere*, 2018, **191**, 580–588.

- 111 X. Gong, D. Huang, Y. Liu, Z. Peng, G. Zeng, P. Xu, M. Cheng, R. Wang and J. Wan, Remediation of contaminated soils by biotechnology with nanomaterials: Bio-behavior, applications, and perspectives, *Crit. Rev. Biotechnol.*, 2018, **38**, 455–468.
- 112 I. Cecchin, K. R. Reddy, A. Thome, E. F. Tessaro and F. Schnaid, Nanobioremediation: Integration of nanoparticles and bioremediation for sustainable remediation of chlorinated organic contaminants in soils, *Int. Biodeterior. Biodegrad.*, 2017, **119**, 419–428.
- 113 B. T. Oh, C. L. Just and P. J. J. Alvarez, Hexahydro-1,3,5trinitro-1,3,5-triazine mineralization by zerovalent iron and mixed anaerobic cultures, *Environ. Sci. Technol.*, 2001, 35, 4341–4346.
- 114 J. C. Koenig, H. K. Boparai, M. J. Lee, D. M. O'Carroll, R. J. Barnes and M. J. Manefield, Particles and enzymes: Combining nanoscale zero valent iron and organochlorine respiring bacteria for the detoxification of chloroethane mixtures, *J. Hazard. Mater.*, 2016, 308, 106–112.
- 115 C. S. Yeh, R. Wang, W. C. Chang and Y. h. Shih, Synthesis and characterization of stabilized oxygen-releasing CaO₂ nanoparticles for bioremediation, *J. Environ. Manage.*, 2018, **212**, 17–22.
- 116 F. Gholami, M. Shavandi, S. M. M. Dastgheib and M. A. Amoozegar, Naphthalene remediation form groundwater by calcium peroxide (CaO₂) nanoparticles in permeable reactive barrier (PRB), *Chemosphere*, 2018, 212, 105–113.
- 117 G. S. Kiran, L. A. Nishanth, S. Priyadharshini, K. Anitha and J. Selvin, Effect of Fe nanoparticle on growth and glycolipid biosurfactant production under solid state culture by marine Nocardiopsis sp MSA13A, *BMC Biotechnol.*, 2014, 14, 48–57.
- 118 J. Liu, C. Vipulanandan, T. F. Cooper and G. Vipulanandan, Effects of Fe nanoparticles on bacterial growth and biosurfactant production, *J. Nanopart. Res.*, 2013, 15, 1405–1417.
- 119 D. R. Lovley, Live wires: Direct extracellular electron exchange for bioenergy and the bioremediation of energy-related contamination, *Energy Environ. Sci.*, 2011, 4, 4896–4906.
- 120 S. Kato, K. Hashimoto and K. Watanabe, Microbial interspecies electron transfer via electric currents through conductive minerals, *Proc. Natl. Acad. Sci. U. S. A.*, 2012, **109**, 10042–10046.
- 121 X. Jiang, J. Hu, A. M. Lieber, C. S. Jackan, J. C. Biffinger, L. A. Fitzgerald, B. R. Ringeisen and C. M. Lieber, Nanoparticle facilitated extracellular electron transfer in microbial fuel cells, *Nano Lett.*, 2014, 14, 6737–6742.
- 122 D. R. Lovley, Syntrophy goes electric: Direct interspecies electron transfer, *Annu. Rev. Microbiol.*, 2017, 71, 643–664.
- 123 C. M. D. Kocur, L. Lomheim, H. K. Boparai, A. I. A. Chowdhury, K. P. Weber, L. M. Austrins, E. A. Edwards, B. E. Sleep and D. M. O'Carroll, Contributions of abiotic and biotic dechlorination following carboxymethyl cellulose

stabilized nanoscale zero valent iron injection, *Environ. Sci. Technol.*, 2015, **49**, 8648–8656.

- 124 Z. m. Xiu, Z. h. Jin, T. l. Li, S. Mahendra, G. V. Lowry and P. J. J. Alvarez, Effects of nano-scale zero-valent iron particles on a mixed culture dechlorinating trichloroethylene, *Bioresour. Technol.*, 2010, 101, 1141–1146.
- 125 R. Fernandes, C. Y. Tsao, Y. Hashimoto, L. Wang, T. K. Wood, G. F. Payne and W. E. Bentley, Magnetic nanofactories: Localized synthesis and delivery of quorum-sensing signaling molecule autoinducer-2 to bacterial cell surfaces, *Metab. Eng.*, 2007, 9, 228–239.
- 126 Y. T. Sheu, P. J. Lien, K. F. Chen, J. H. Ou and C. M. Kao, Application of NZVI-contained emulsified substrate to bioremediate PCE-contaminated groundwater - A pilot-scale study, *Chem. Eng. J.*, 2016, 304, 714–727.
- 127 J. Nemecek, P. Pokorny, O. Lhotsky, V. Knytl, P. Najmanova, J. Steinova, M. Cernik, A. Filipova, J. Filip and T. Cajthaml, Combined nano-biotechnology for in-situ remediation of mixed contamination of groundwater by hexavalent chromium and chlorinated solvents, *Sci. Total Environ.*, 2016, 563, 822–834.
- 128 A. Ronavari, M. Balazs, P. Tolmacsov, C. Molnar, I. Kiss, A. Kukovecz and Z. Konya, Impact of the morphology and reactivity of nanoscale zero-valent iron (NZVI) on dechlorinating bacteria, *Water Res.*, 2016, **95**, 165–173.
- 129 Y. T. Wei, S. C. Wu, S. W. Yang, C. H. Che, H. L. Lien and D. H. Huang, Biodegradable surfactant stabilized nanoscale zero-valent iron for in situ treatment of vinyl chloride and 1,2-dichloroethane, *J. Hazard. Mater.*, 2012, 211, 373–380.
- 130 R. Gerlach, A. B. Cunningham and F. Caccavo, Dissimilatory iron-reducing bacteria can influence the reduction of carbon tetrachloride by iron metal, *Environ. Sci. Technol.*, 2000, 34, 2461–2464.
- 131 A. Badin, M. M. Broholm, C. S. Jacobsen, J. Palau, P. Dennis and D. Hunkeler, Identification of abiotic and biotic reductive dechlorination in a chlorinated ethene plume after thermal source remediation by means of isotopic and molecular biology tools, *J. Contam. Hydrol.*, 2016, **192**, 1–19.
- 132 S. Peng, N. Wang and J. Chen, Steam and air co-injection in removing residual TCE in unsaturated layered sandy porous media, *J. Contam. Hydrol.*, 2013, 153, 24–36.
- 133 P. P. Falciglia, C. Ingrao, G. De Guidi, A. Catalfo, G. Finocchiaro, M. Farina, M. Liali, G. Lorenzano, G. Valastro and F. G. A. Vagliasindi, Environmental life cycle assessment of marine sediment decontamination by citric acid enhanced-microwave heating, *Sci. Total Environ.*, 2018, 619, 72–82.
- 134 T. Phenrat, T. Thongboot and G. V. Lowry, Electromagnetic induction of zerovalent iron (ZVI) powder and nanoscale zerovalent iron (NZVI) particles enhances dechlorination of trichloroethylene in contaminated groundwater and soil: Proof of concept, *Environ. Sci. Technol.*, 2016, **50**, 872–880.
- 135 X. Shen, L. Zhao, Y. Ding, B. Liu, H. Zeng, L. Zhong and X. Li, Foam, a promising vehicle to deliver nanoparticles for vadose zone remediation, *J. Hazard. Mater.*, 2011, **186**, 1773–1780.

- 136 S. Srirattana, K. Piaowan, G. V. Lowry and T. Phenrat, Electromagnetic induction of foam-based nanoscale zerovalent iron (NZVI) particles to thermally enhance non-aqueous phase liquid (NAPL) volatilization in unsaturated porous media: Proof of concept, *Chemosphere*, 2017, 183, 323–331.
- 137 T. Phenrat, D. Schoenfelder, T. L. Kirschling, R. D. Tilton and G. V. Lowry, Adsorbed poly(aspartate) coating limits the adverse effects of dissolved groundwater solutes on Fe⁰ nanoparticle reactivity with trichloroethylene, *Environ. Sci. Pollut. Res.*, 2018, 25, 7157–7169.
- 138 P. K. Westerhoff, P. Dahlen and O. Apul, Microwaveenabled thermal remediation of organic chemical contaminated soils using dielectric nanomaterials as additives, *U.S. Pat.*, Application No. 15719011, 2018.
- 139 J. Chen, S. Xue, Y. Song, M. Shen, Z. Zhang, T. Yuan, F. Tian and D. D. Dionysiou, Microwave-induced carbon nanotubes catalytic degradation of organic pollutants in aqueous solution, *J. Hazard. Mater.*, 2016, **310**, 226–234.
- 140 B. Gilbert, G. Lu and C. S. Kim, Stable cluster formation in aqueous suspensions of iron oxyhydroxide nanoparticles, *J. Colloid Interface Sci.*, 2007, 313, 152–159.
- 141 M. Yucel, A. Gartman, C. S. Chan and G. W. Luther, III, Hydrothermal vents as a kinetically stable source of ironsulphide-bearing nanoparticles to the ocean, *Nat. Geosci.*, 2011, 4, 367–371.
- 142 D. Rickard and G. W. Luther, III, Chemistry of iron sulfides, *Chem. Rev.*, 2007, **107**, 514–562.
- 143 T. Karlsson and P. Persson, Complexes with aquatic organic matter suppress hydrolysis and precipitation of Fe(III), *Chem. Geol.*, 2012, 322, 19–27.
- 144 V. K. Sharma, J. Filip, R. Zboril and R. S. Varma, Natural inorganic nanoparticles - formation, fate, and toxicity in the environment, *Chem. Soc. Rev.*, 2015, 44, 8410–8423.
- 145 Y. Gong, J. Tang and D. Zhao, Application of iron sulfide particles for groundwater and soil remediation: A review, *Water Res.*, 2016, **89**, 309–320.
- 146 L. Huo, W. Xie, T. Qian, X. Guan and D. Zhao, Reductive immobilization of pertechnetate in soil and groundwater using synthetic pyrite nanoparticles, *Chemosphere*, 2017, 174, 456–465.
- 147 J. A. Saunders, M. K. Lee, P. Dhakal, S. S. Ghandehari, T. Wilson, M. Z. Billor and A. Uddin, Bioremediation of arsenic-contaminated groundwater by sequestration of arsenic in biogenic pyrite, *Appl. Geochem.*, 2018, 96, 233–243.
- 148 H. H. Salih, C. L. Patterson, G. A. Sorial, R. Sinha and R. Krishnan, The implication of iron oxide nanoparticles on the removal of trichloroethylene by adsorption, *Chem. Eng. J.*, 2012, **193**, 422–428.
- 149 Z. Li, G. V. Lowry, J. Fan, F. Liu and J. Chen, High molecular weight components of natural organic matter preferentially adsorb onto nanoscale zero valent iron and magnetite, *Sci. Total Environ.*, 2018, **628**, 177–185.
- 150 H. S. Park, J. R. Koduru, K. H. Choo and B. Lee, Activated carbons impregnated with iron oxide nanoparticles for enhanced removal of bisphenol A and natural organic matter, *J. Hazard. Mater.*, 2015, **286**, 315–324.

- 151 M. Gheju, Hexavalent chromium reduction with zero-valent iron (ZVI) in aquatic systems, *Water, Air, Soil Pollut.*, 2011, 222, 103–148.
- 152 S. Loyaux-Lawniczak, P. Lecomte and J. J. Ehrhardt, Behavior of hexavalent chromium in a polluted groundwater: Redox processes and immobilization in soils, *Environ. Sci. Technol.*, 2001, 35, 1350–1357.
- 153 C. Dai and Y. Hu, Fe(III) hydroxide nucleation and growth on quartz in the presence of Cu(II), Pb(II), and Cr(III): Metal hydrolysis and adsorption, *Environ. Sci. Technol.*, 2015, **49**, 292–300.
- 154 C. Dai, X. Zuo, B. Cao and Y. Hu, Homogeneous and heterogeneous $(Fe_x, Cr_{1-x})(OH)_3$ precipitation: Implications for Cr sequestration, *Environ. Sci. Technol.*, 2016, 50, 1741–1749.
- 155 X. Xie, Y. Liu, K. Pi, C. Liu, J. Li, M. Duan and Y. Wang, In situ Fe-sulfide coating for arsenic removal under reducing conditions, *J. Hydrol.*, 2016, 534, 42–49.
- 156 C. M. Pina and A. J. G. E. C. A. Putnis, The kinetics of nucleation of solid solutions from aqueous solutions: a new model for calculating non-equilibrium distribution coefficients, *Geochim. Cosmochim. Acta*, 2002, **66**, 185–192.
- 157 P. K. Kitanidis and P. L. McCarty, in *Delivery and Mixing in the Subsurface: Processes and Design Principles for In Situ Remediation*, ed. P. K. Kitanidis and P. L. McCarty, 2012, pp. 1–6.
- 158 N. Saleh, K. Sirk, Y. Liu, T. Phenrat, B. Dufour, K. Matyjaszewski, R. D. Tilton and G. V. Lowry, Surface modifications enhance nanoiron transport and NAPL targeting in saturated porous media, *Environ. Eng. Sci.*, 2007, 24, 45–57.
- 159 T. Phenrat, H. J. Kim, F. Fagerlund, T. Illangasekare and G. V. Lowry, Empirical correlations to estimate agglomerate size and deposition during injection of a polyelectrolytemodified Fe⁰ nanoparticle at high particle concentration in saturated sand, *J. Contam. Hydrol.*, 2010, **118**, 152–164.
- 160 K. L. Garner and A. A. Keller, Emerging patterns for engineered nanomaterials in the environment: A review of fate and toxicity studies, *J. Nanopart. Res.*, 2014, **16**, 2503.
- 161 C. M. Park, K. H. Chu, J. Heo, N. Her, M. Jang, A. Son and Y. Yoon, Environmental behavior of engineered nanomaterials in porous media: A review, *J. Hazard. Mater.*, 2016, **309**, 133–150.
- 162 P. K. Kitanidis and P. L. McCarty, in *Delivery and Mixing in the Subsurface: Processes and Design Principles for In Situ Remediation*, ed. P. K. Kitanidis and P. L. McCarty, 2012, pp. 139–168.
- 163 T. Phenrat, F. Fagerlund, T. Illangasekare, G. V. Lowry and R. D. Tilton, Polymer-modified Fe⁰ nanoparticles target entrapped NAPL in two dimensional porous media: Effect of particle concentration, NAPL saturation, and injection strategy, *Environ. Sci. Technol.*, 2011, 45, 6102–6109.
- 164 H. J. Kim, T. Phenrat, R. D. Tilton and G. V. Lowry, Effect of kaolinite, silica fines and pH on transport of polymermodified zero valent iron nano-particles in heterogeneous porous media, *J. Colloid Interface Sci.*, 2012, **370**, 1–10.

- 165 P. Westerhoff, A. Atkinson, J. Fortner, M. S. Wong, J. Zimmerman, J. Gardea-Torresdey, J. Ranville and P. Herckes, Low risk posed by engineered and incidental nanoparticles in drinking water, *Nat. Nanotechnol.*, 2018, 13, 661–669.
- 166 B. D. Trump, D. Hristozov, T. Malloy and I. Linkov, Risk associated with engineered nanomaterials: Different tools for different ways to govern, *Nano Today*, 2018, 21, 9–13.
- 167 N. B. Saleh, N. Aich, J. Plazas-Tuttle, J. R. Lead and G. V. Lowry, Research strategy to determine when novel nanohybrids pose unique environmental risks, *Environ. Sci.: Nano*, 2015, 2, 11–18.
- 168 T. Rycroft, B. Trump, K. Poinsatte-Jones and I. Linkov, Nanotoxicology and nanomedicine: Making development decisions in an evolving governance environment, *J. Nanopart. Res.*, 2018, 20, 52.
- 169 R. Y. Yada, N. Buck, R. Canady, C. DeMerlis, T. Duncan, G. Janer, L. Juneja, M. Lin, D. J. McClements, G. Noonan, J.

Oxley, C. Sabliov, L. Tsytsikova, S. Vazquez-Campos, J. Yourick, Q. Zhong and S. Thurmond, Engineered nanoscale food ingredients: Evaluation of current knowledge on material characteristics relevant to uptake from the gastrointestinal tract, *Compr. Rev. Food Sci. Food Saf.*, 2014, **13**, 730–744.

- 170 Y. Klichko, M. Liong, E. Choi, S. Angelos, A. E. Nel, J. F. Stoddart, F. Tamanoi and J. I. Zink, Mesostructured silica for optical functionality, nanomachines, and drug delivery, *J. Am. Ceram. Soc.*, 2009, 92, S2–S10.
- 171 D. O'Connor and D. Hou, Targeting cleanups towards a more sustainable future, *Environ. Sci.: Processes Impacts*, 2018, 20, 266–269.
- 172 M. M. Falinski, D. L. Plata, S. S. Chopra, T. L. Theis, L. M. Gilbertson and J. B. Zimmerman, A framework for sustainable nanomaterial selection and design based on performance, hazard, and economic considerations, *Nat. Nanotechnol.*, 2018, 13, 708–714.